

2021 EECA





made in UiTM made for the world

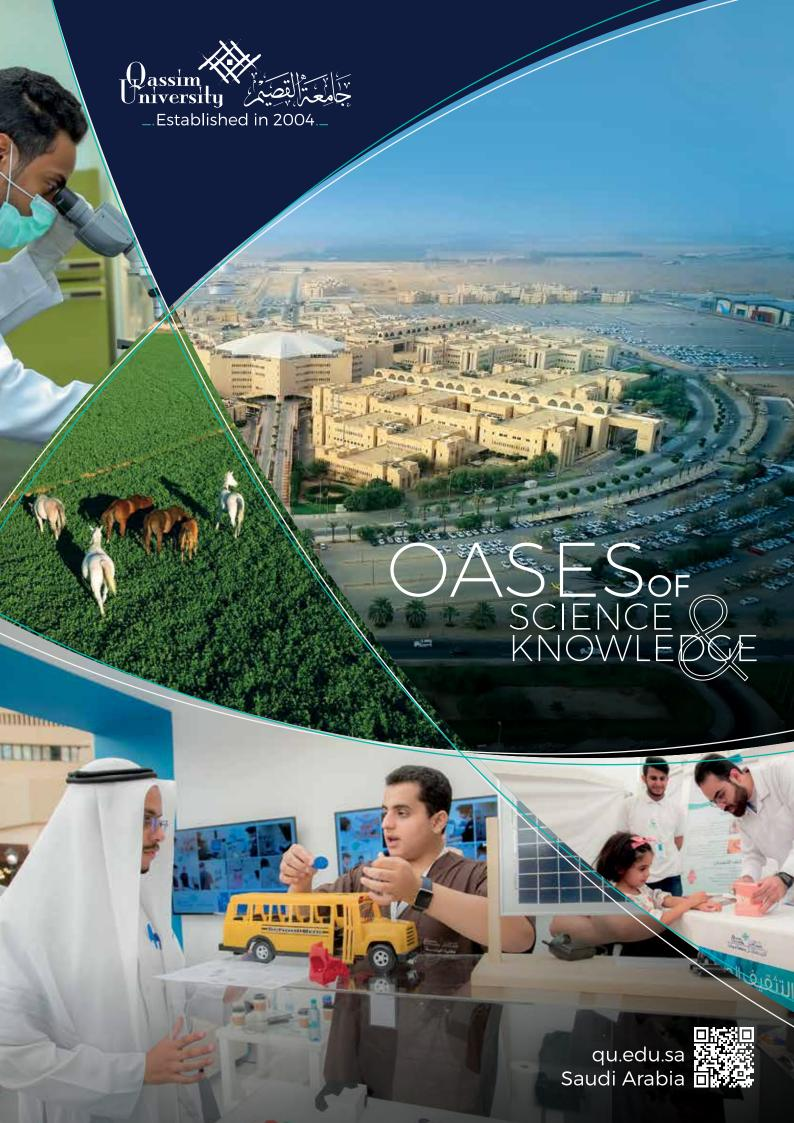


The demand for Internet of Things (IoT) has increased tremendously since COVID-19 overwhelmed our world. The application of the digital technology has compelled experts of mathematical and computer sciences from Universiti Teknologi MARA (UiTM) to co-create an interactive Dashboard with an industry partner. MyCOVID-19 Dashboard has a full-fledged historical and real time data on patterns and the current situation of the pandemic covering Malaysia's geographical areas. With only valid information displayed, the dashboard allows the viewing of hotspots at district levels and its spread by the community, health practitioners and researchers.



Contents

Welcome	
Multitasking: APPLE 2020 6)
Rankings Overview	8
Methodology	5
Rankings Tables	6
Looking Outward	6
Machine Learning	0
Contributors 6	1



Welcome

Welcome to the fifth and final Higher Education Report for 2020, and the penultimate report for the current rankings cycle before the 2021 Yearbook overviewing all rankings throughout this period. This edition, we look at the 2021 World University Rankings: Emerging Europe and Central Asia.

As with all of our region-based rankings, EECA is a culturally and geographically diverse part of the world. To give some indication of its sheer size, Russia alone eclipses Canada, China and the US, covering almost double their respective areas.

Student attrition remains one of the biggest concerns for universities globally..

In this edition, we take a look at the significantly smaller Baltic States of Lithuania, Estonia, and Latvia to understand how their higher education internationalization efforts are changing and adapting. Interestingly, like many other areas around the world, declining populations are influencing government policy for employment and skills.

We also look into the latest developments from QS Enrolment Solutions and the research behind the machine learning processes used to mitigate student attrition, one of the biggest concerns for universities globally.

As we reach the end of 2020, the year has exemplified the number of responsibilities higher education has. Unintentionally, this became a discussion point at QS APPLE 2020, and we look back on the conference to consider how the sector has been multitasking.

Wishing you and your loved ones a safe and happy end of 2020.

Anton John Crace

Editor QS Quacquarelli Symonds





VISIONON

Improving **quality of life**, while empowering and enabling mankind, via **innovative Al** solutions.

YOUR INVITED VITED

I hereby invite all dreamers, innovators, investors and thinkers to join us here in the Kingdom to achieve our ambitions together and to build a pioneering model; to unlock the value of data and AI in order to build knowledge-based economies and advance our present and future generations.



Royal Highness **Prince Mohammed Bin Salman**, Crown Prince, Kingdom of Saudi Arabia







CONTACTS

KING KHALID UNIVERSITY CENTER FOR ARTIFICIAL INTELLIGENCE

WEBSITE: CAI.KKU.EDU.SA EMAIL: CAI@KKU.EDU.SA TWITTER: @KKU_CAI





Going virtual for the very first time, the 2020 QS APPLE Conference and Exhibition in November, was a key moment for higher education in the Asia Pacific. Under the revised theme, *New Global Partnerships for Resilience and Climate Action* ("Resilience" was added later as the severity of the coronavirus pandemic became clearer), the conference showcased a strong desire for the sector to continue to discuss the future of higher education.

Throughout those presentations and conversations, the underlying discourse was that higher education institutions bear multiple responsibilities. As well as having to change and adapt during a period of uncertainty, universities are also a guiding light for the future.

This juggling act, between meeting undergraduate students' expectations, research commitments, adapting pedagogy, learning from the past, and planning for recovery, see universities at the precipice of societal change.



HE x SDGs

"With COVID-19, we see shrinking economies and job opportunities, rising inequalities, a surge in poverty, emerging food insecurity, and the dangerous impact of climate change and ensuring a sustainable path for development," says Irina Bokova, former Secretary General of UNESCO.

According to Bokova, 2020 has become somewhat of a flashpoint for the UN's Sustainable Development Goals (SDG). In addition to the ongoing global pandemic, this year has seen wildfires in Australia, Brazil, and the US, and she points to estimates that suggest the events of 2020 could push back development by a quarter of a century.

"We are about to make an even bigger push, an important commitment once again to sustainable development," she says.

"We need more bold, more robust policies."



INDIAS Institution of Eminence

CONFERRED BY THE GOVERNMENT OF INDIA

FOSTERING COLLABORATIONS WITH EUROPE

9

EUROPEAN COUNTRIES REPRESENTED BY STUDENTS 12

EUROPEAN COUNTRIES REPRESENTED BY 50+ COLLABORATIONS 15

EUROPEAN COUNTRIES REPRESENTED BY FACULTY

JGU BUILDING RESEARCH IN EUROPE

CENTRE FOR EUROPEAN STUDIES

TOP
700
UNIVERSITIES
GLOBALLY

TOP 150 UNDER 50 GLOBALLY QS YOUNG UNIVERSITY RANKINGS 2021

NO.1
PRIVATE UNIVERSITY
IN INDIA

INDIA'S NO.1
UNIVERSITY IN SOCIAL SCIENCES, ARTS & HUMANITIES

RANKED 1
NO.1
LAW SCHOOL
IN INDIA



NATIONAL UNIVERSITY



The 17 SDGs, set in 2015, aim to be "the blueprint to achieve a better and more sustainable future for all" and address global challenges such as poverty, climate change, peace, and justice. During this period of massive and continuous resetting, Bokova says Goal 4, providing quality education, has become of increased importance.

"Nowadays, we need more reinforced efforts to

implement Goal 4 because education is at the heart both of the recovery plans and of the ambition to achieve sustainable development," she says.

Furthermore, Bokova adds, higher education is itself baked into the SDGs, creating not only the backbone for research and policymaking that will see their successful implementation in addition to teaching future

leaders, but also monitoring their inclusiveness and environmental sustainability.

"The challenge of higher education is to translate this holistic concept, which involves economic, social sciences, environmental management, and others, and to cut through intellectual disciplines, go through faculties, and also use different other methods.



Education's negative impact

While Bokova sees higher education as the backbone for achieving the UN's SDGs, universities must also adapt their current practices within the international education space to minimize their contribution to carbon emissions.

"The way that we do business and the way we move students actually generates greenhouse gas emissions and directly contributes to the climate breakdown," says Ailsa Lamont, co-founder of the Climate Action Network for International Educators (CANIE), adding there are "levers that we can pull".

"We are not powerless in the face of this problem."

Founded in late 2019, CANIE is a grassroots advocacy group to raise awareness on the impact education mobility has on climate change.

Lamont says most universities have already undertaken sustainability initiatives in teaching, research and on



campus, but there are other gaps, such as staff travel.

Rather than an additional burden for institutions, however, she says changing processes is an opportunity to reset and reconsider their practices.

"There is a way to integrate sustainability and climate action in every aspect of internationalization," she says, pointing to virtual recruitment fairs, increasing local staff in transnational activities, and

alternative student mobility programs.

Lamont tells QS, however, that CANIE's mission is clear in engaging institutions, rather than being a student focused group to education the leaders of the future.

"We don't have time," she says.

"This next five to 10 years are really the most critical so the action that needs to be taken, needs to be taken by the people who have the influence now and who have their hands on the budget strings now."





An education beyond borders

Start your undergraduate degree with us and transfer to one of our partner universities in Canada to graduate.

CONTACT US

Tel: +971 (4) 321 9090 apply@cud.ac.ae

www.cud.ac.ae















Hankuk University of Foreign Studies, Leading a Globalized Korea

Hankuk University of Foreign Studies (HUFS), since its foundation in 1954, has been at the forefront of Korea's development, often dubbed the Korean miracle, serving as a pioneer and driving the economic growth and globalization of Korea. HUFS, a truly global university that fosters innovative leaders of the future.

Designated as a Specialized Educational Institution for Critical Foreign Languages

The enactment of the Critical Foreign Languages Education Act has expanded the platform for HUFS students majoring in critical foreign languages such as Vietnamese, Arabic, and Portuguese to grow into area specialists by gaining knowledge and experience transnationally. HUFS's prestige as the leading global university in Korea has been enhanced through university -wide academic programs such as HIMUN (HUFS International Model United Nations), which marks its 43rd anniversary this year, and a wide range of globalization programs which include the '7+1 Student Dispatch Program' where students study at overseas universities for one term, 'Honors Program for Area Specialists' to train and nurture area specialists with knowledge and practical experience, and a global internship program under which over 300 students gain on-the-ground overseas work experience annually.

- Global Education Infrastructure HUFS teaches 45 languages in 52 language majors
- Academic Exchange Agreements Signed with 832 universities and institutions in 98 countries
- International Exchange Programs Number of HUFS students dispatched overseas: 1,843 Number of international students placed at HUFS: 636

Departments that Foster Global Leaders Prepared for the Ubiquitous High-Tech Era with a Convergence Mindset

- EICC (English for International Conferences and Communication) Department

The best Interpretation and Translation Curriculum in

 ELLT (English Linguistics & Language **Technology**) Department

The first-ever department that combines language and technology in Korea

- LD (Language & Diplomacy) Division An 'Elite Diplomat Academy' that nurtures future diplomats with the full range of competencies exemplified
- LT (Language & Technology) Division An 'Elite Trade Academy' that leads global industries and
- GBT (Global Business & Technology) Division Equips students with English language skills, IT capabilities, and a business mindset to become business leaders in the 21st century
- BME (BioMedical Engineering) Division Fosters education that integrates the biomedical and engineering fields by fully utilizing IT

Hankuk University of Foreign Studies

HUFS, A Global Hub at One with the World, has been visited by prominent political

Starting with former President Washington Beltran of Uruguay in 1975, HUFS has had the honor of hosting heads of state from around the world such as Hungary, Poland, Mongolia, Portugal, and Indonesia, and most recently former President Barack Obama of the United States in 2012, not to mention Ministers and Vice Ministers of Foreign Affairs, Prime Ministers, Speakers of Upper Houses, and Speakers of Parliaments from many nations.

- Heads of state who visited HUFS (44 visits in total paid by heads of state, including 22 former and incumbent Presidents)
 - Barack Ohama former President of the United States (2012)
 - Mikhail Gorbachev, former President of the Soviet Union (2001)
 Joko Widodo, President of Indonesia (2018)
 - · Anibal Antonio Cavaco Silva, former President of Portugal (2017)
 - Tsakhiagiin Elbegdorj, former President of Mongolia (2016)
 Bronisław Komorowski, former President of the Republic of Poland (2013)
 - Laura Chinchilla Miranda, former President of Costa Rica (2012)
 - Pal Schmitt, former President of Hungary (2012) Abdullah Gul, former President of Turkey (2010)
 - Georgi Sedefchov Parvanov, former President of Bulgaria (2009)
 - Lech Kaczynski, former President of the Republic of Poland (2008)
 - Elias Antonio Saca, former President of El Salvador (2006)
 - Leonel Fernandez, former President of the Dominican Republic (2006)
 Traian Basescu, former President of Romania (2005)
- Joseph Kabila Kabanae, former President of the Democratic Republic of the
- Congo (2005)

 Stanislave S. Shushkevich, former President of Belarus (2004)

 Ernesto Samper Piazano, former President of the Republic of Colombia (1996)
- Zhelyu Mitez Zhelev, former President of Bulgaria (1995)
- Alberto Kenya Fujimori, former President of the Republic of Peru (1993)
 Fidel Sanches Hernandez, former President of El Salvador (1982)
- Washington Beltran, former President of Uruguay (1975)

The future

Highlighting the ways education providers must multitask and meet overlapping demands and requirements, Carla Aerts, Founder and Futures of Learning Consultant at Refracted!, says while action is required now, higher education needs to also work with students in redeveloping practices and assisting them for the future.

Pointing to Greta Thunberg and the Climate Strikes undertaken by secondary school students, Aerts adds, "maybe education needs to listen more to that generation, because education is good at telling generations what to do but is not necessarily as good at listening to the Gretas and her peers in this world".

At the same time, 2020 has created a "perfect storm", in which universities were also required to adapt education delivery as students were unable to go on campus.

"COVID got us all to regress a little bit," she says.

"It gave education a new problem it had to solve very quickly, to the detriment of what Generation Greta had started to unleash, which would have potentially accelerated that interdisciplinary approach to looking at problems such as climate change."

While there are issues that must be resolved quickly, Aerts remains upbeat, and joins the calls from other APPLE speakers to broaden their stakeholder view and increase collaboration.

"Education has got a critical role to play in doing something and doing that with Generation Greta."

Presentations from the 2020 QS APPLE Virtual Conference and Exhibition are available on-demand until the end of December.

More information is available at asapple.org





QS Student Insights Tracker

Student mindsets and decisions from the International Student Survey (ISS)

- · Preferences for education delivery options and mode of study
- · Opinions on new learnings formats and the future of education
- Desired university support for the education experience and career planning
- Motivations, reservations, and selection criteria for studying abroad and choosing a university
- Influencers, information sources, and communication preferences
- · Career aspirations

Online behavior and interaction from TopUniversies.com and TopMBA.com

- · Interest in various subjects and study destinations over time
- · Demographic characteristics of candidates
- · Content consumption
- · Technology profile

Education landscape information by trusted sources

- · Population trends by target age segment
- · Higher education enrollment and graduation detail
- · Student mobility patterns







At Khalifa University, we seamlessly integrate education and research to produce innovations that address the world's most pressing challenges in key areas of energy, water, healthcare, aerospace, robotics and more.

EECA Rankings Overview

By Dr Andrew MacFarlane, Rankings Manager, QS Quacquarelli Symonds

Welcome to the QS World University Rankings: EECA Region 2021, our annual insight into the top performing institutions in the Emerging Europe and Central Asia region.

In what has been a challenging year for the higher education sector across the globe, the level of engagement we have seen from institutions in the EECA region has been tremendously encouraging.

We aim to provide students with our original data and insights to help empower them to make the best decisions for themselves.

To do this, we rely on the support of institutions in the region to ensure that their data is up-to-date, accurate and full.

The institutions we evaluated this year worked hard with us to verify data and check accuracy and we are grateful for these efforts. As ever, we strive to represent universities across the world and this year we have been able to rank 400 institutions, up from 350 last year.

This increase is not only a result of more sustained efforts around data collection and institutional engagement, but a possible sign that absolute performance, in terms of reputation, research, and teaching is on the rise.

The most represented locations include Russia and



Turkey, accounting between themselves for almost a half of all ranked universities.
Other major locations are Kazakhstan (27 universities), Poland and Ukraine (25 universities each), Romania (19 universities), Czech Republic (18 universities) and Hungary (17 universities).

In the research arena, we have seen an increase of 10 percent in papers and 18 percent in citations this year from the region (comparing

350 institutions year on year), which is more than double the global growth in the same period. If we look at this by institution, the average citation increase in the Top 100 for the EECA Region is almost 15 percent more than the previous year. The most represented field in terms of citations is the Natural Sciences, attracting 36 percent of the overall share of citations.

We have maintained a consistent methodology this year. This allows students and institutions alike to benchmark historical performance more easily. Therefore, we can begin to look at what the top performing institutions have in common, and some areas for growth from emerging institutions.

In line with any QS ranking, reputation forms a crucial component of the success of the top institutions.





KAIST

Global Value-Creative Leading University

1st

in South Korea (2020 QS Asia University Rankings)

in Electrical & Electronic, Mechanical, Aeronautical & Manufacturing, Chemical, Civil & Structural,

Computer Science & Information Systems,

Materials Science in South Korea

(2020 QS World University Rankings by subject)



Encouragingly from the region, we have seen solid year on year increases in the international nominations received in our Academic Reputation surveys.

We saw an increase in international academic nominations of 33 percent between our 2019 and 2020 ranking, and a further 8 percent increase between our 2020 and 2021 ranking.

Our Employer Reputation survey grew 36 percent this year compared with last. The majority of the international academic nominations in the region are coming from Social Sciences and Management (28 percent) and Engineering and Technology (27 percent), while the majority of citations in the region are coming from the Natural Sciences (36 percent).

Reputation is a hard-earned metric that takes time to

build and effort to nurture. Institutions that score well in this tend to have well-rounded faculty offerings, a strong culture of research, and well-established global partnerships. Institutions with strong scores in reputation also tend to score well in our other indicators, bolstering the unsurprising truth that well-rounded institutions offer high quality education to their students.





College of Administrative Sciences



- Bachelor in Business Administration
- Bachelor in Accounting
- Bachelor in Management Information Systems
- Bachelor in Political Science
- Master in Business Administration
- Master in Human Resource Management
- Master in Accounting and Finance

College of Law



- Bachelor in Law
- Master in Law
- Master in Commercial Law

College of Arts and Science



- Bachelor in Computer Science
- Bachelor in Graphic Design
- Bachelor in Interior Design

College of Engineering



- Bachelor Programmes in Architectural and Civil Engineering

PULSAINI



ASU BH






















Equipping students for life after graduation is an especially important role for institutions, particularly as many students face uncertain futures.

In the annual *QS Global Employer Survey*, the most important skills for the region were problem solving, teamwork, and communication. There was some dissatisfaction from employers around language skills, leadership and commercial awareness - something institutions may wish to consider.

Professional experience was the most sought after characteristic of the global employers we surveyed.

It is paramount that institutions prepare students for the global workplace. By ensuring work experience is woven into the fabric of their education, as well as integrating these soft skills into the learning experience, institutions will be supporting their students' futures in the region and beyond.



Be GLOBAL





Systems Health Lab

HKBU's Systems Health Lab explores complex systems in a holistic way, and its innovations will transform human lives for the better.

We are inviting research talent from around the world to conduct leading-edge research in the areas of systems and public health at one of the research-based liberal arts universities in Hong Kong.

talent100.hkbu.edu.hk





METHODOLOGY:

INDICATORS & WEIGHTINGS

The **QS World University Rankings: EECA** have been published since 2009. The method retains key indicators of the global ranking, such as Academic Reputation, Employer Reputation, and Faculty to Student Ratio, but also considers a set of performance metrics carefully tailored for the region.



Academic Reputation

Taken from the annual survey conducted by QS designed to evaluate the perceptions of academics from around the world regarding the best institutions in terms of research. This year, over 102,500 responses were recorded globally.



Employer Reputation

Taken from the annual QS survey aimed at gathering the views of employers around the world on the institutions providing the best professionals. This year around 52,000 responses were analysed.



Faculty Student

This is the ratio between the number of academic staff and number of students. A higher number of teachers per student is an indirect indicator of the commitment of the institutions to high-quality teaching.



Staff with PhD

This indicator attempts to assess the quality of training of the academic staff, detecting the proportion of them that have reached the highest level of education in their area of expertise. This is an indirect measure of the commitment of universities to high-quality teaching and research.



Citations per Paper

This ratio measures the average number of citations obtained per publication, and is a proxy of the impact and quality of the scientific work done by universities. Underlying data of papers and citations is indexed by Scopus. The paper and citations counts are normalized in an attempt to equalize the influence of citations across the five broad faculty areas.



Papers per Faculty

This indicator seeks to determine the average number of scientific publications (papers) produced per faculty and evaluates the productivity of research institutions. Data is extracted from Scopus. Indexed papers in the last five full years are used (from 2014 to 2018 for the 2021 edition). The paper count is normalized, ensuring that citations achieved in each of the five broad faculty areas are weighted equally.



International Research Network

Using data provided by Scopus, this indicator assesses the degree of international openness in terms of research collaboration for each evaluated institution. The Margalef Index, widely used in the environmental sciences, has been adapted to estimate the richness of the selected international research partners for a given institution.



International Faculty

The International Faculty Index is simply based on the proportion of faculty members that are international. It is a proxy measure for how internationally attractive the university is to academic staff.



International Students

The International Students Index is based on the proportion of students that are international. It is a proxy measure for how internationally attractive the university is to students.



Web Impact

This indicator seeks to assess the effectiveness with which institutions are making use of new technologies. Baseline information is provided by the Ranking Web of Universities (www.webometrics.info), although the results are refactored to exclude the Excellence indicator, which is already considered in the metrics related to scientific research.

1 2 3 4 5 6 7 8 9 10 11 12= 12= 14	0202 1 4 2 5 3 6 7 10 11= 8 11= 9 14 13	Institution Name LOMONOSOV MOSCOW STATE UNIVERSITY UNIVERSITY OF TARTU SAINT PETERSBURG STATE UNIVERSITY CHARLES UNIVERSITY NOVOSIBIRSK STATE UNIVERSITY JAGIELLONIAN UNIVERSITY UNIVERSITY OF WARSAW MASARYK UNIVERSITY MOSCOW INSTITUTE OF PHYSICS AND TECHNOLOGY STATE UNIVERSITY TOMSK STATE UNIVERSITY KOÇ UNIVERSITY CZECH TECHNICAL UNIVERSITY IN PRAGUE WARSAW UNIVERSITY OF TECHNOLOGY MIDDLE EAST TECHNICAL UNIVERSITY	LA L	100.000 94.35 99.82 99.92 98.37 99.30 99.89 92.96 74.61 88.89 82.87 87.52 93.42 95.17	100.00 79.00 93.89 97.80 88.40 98.47 99.51 86.77 92.85 71.98 94.90 98.14 99.75 98.89	100.00 90.98 90.82 49.15 98.59 59.63 42.29 10.14 99.71 100.00 49.38 47.90 23.17 3.99	83.00 90.78 79.18 69.55 99.96 39.80 43.33 84.02 96.57 81.78 91.56 94.20 88.95 97.82	28.55 93.94 24.05 89.32 39.70 75.34 73.14 86.50 46.18 23.99 95.11 28.69 37.24 83.44	60.99 77.13 20.50 58.56 31.27 14.27 29.57 78.45 80.23 76.47 81.20 69.20 5.03 21.44	Old Him Hand Control of Control o	75.84 54.30 68.66 79.06 79.26 27.30 24.44 93.26 74.74 99.72 16.78 80.09 23.75 20.25	99.22 98.58 98.43 100.00 83.92 96.86 97.45 98.65 73.06 82.32 59.03 90.01 90.50 93.37	100.00 99.66 99.49 100.00 78.15 98.73 99.79 99.99 67.20 83.84 84.53 99.50 94.41 99.02	O 100.00 94.99 94.86 94.30 92.43 89.74 89.35 88.87 88.53 88.39 86.16 86.00 86.00 85.71
15	15	BOGAZIÇI ÜNIVERSITESI NATIONAL RESEARCH UNIVERSITY - HIGHER SCHOOL	TR	88.13	98.26	2.86	93.74	96.49	44.01	100.00	6.91	66.41	89.13	83.75
16 17 18 19	17 20 16 18=	OF ECONOMICS (HSE) ISTANBUL TECHNICAL UNIVERSITY BILKENT UNIVERSITY AL-FARABI KAZAKH NATIONAL UNIVERSITY	TR TR KZ	88.70 85.82 87.89 99.77	95.05 96.65 90.38 99.87	98.27 5.44 11.40 99.83	12.04 85.70 91.75 6.75	19.29 79.21 99.52 6.08	28.12 15.33 97.28 89.64	48.81 50.94 36.64 100.00	39.00 12.90 29.57 61.06	92.74 88.31 52.21 22.22	99.93 91.38 90.82 28.87	81.66 80.37 80.05 78.76
20 21	18= 21	VILNIUS UNIVERSITY SABANCI UNIVERSITY	LT TR	87.35 76.81	87.30 85.35	82.43 35.44	36.01 92.78	72.51 94.69	7.56 93.46	1.00 65.56	11.86 32.73	97.88 39.97	73.20 73.62	78.56 77.12
22 23	26= 23	ISTANBUL UNIVERSITY BRNO UNIVERSITY OF TECHNOLOGY	TR CZ	87.69 57.27	61.48 94.75	1.17 20.38	68.71 87.67	66.75 32.30	49.64 41.27	100.00 75.35	22.92 90.80	96.74 95.66	86.23 87.10	74.92 74.72
24 25	28 25	EOTVOS LORAND UNIVERSITY BELARUS STATE UNIVERSITY	HU BY	93.62 86.15	64.74 97.18	15.97 99.53	55.22 6.54	85.18 20.70	35.65	8.84 1.15	53.41 60.64	94.65 60.80	89.74 88.14	74.17 74.12
26	33	UNIVERSITY OF SZEGED	HU	86.10	51.92	56.20	37.02	84.75	39.86	23.98	88.82	90.66	95.50	73.10
27 28	35 24	URAL FEDERAL UNIVERSITY NATIONAL RESEARCH NUCLEAR UNIVERSITY "MEPHI"	RU	80.76 49.71	67.15 66.58	97.35 99.70	25.94 99.15	8.21 15.62	52.36 94.06	34.07 98.18	75.44 98.03	92.46 52.83	67.27 74.45	72.96 72.65
29	30	(MOSCOW ENGINEERING PHYSICS INSTITUTE) TOMSK POLYTECHNIC UNIVERSITY	RU	54.73	63.18	90.98	96.65	13.97	37.55	64.27	97.36	83.77	76.62	72.32
30 31	26= 22	UNIVERSITY OF LJUBLJANA TALLINN UNIVERSITY OF TECHNOLOGY	SI EE	86.20 67.65	51.64 79.43	41.43 23.32	69.14 89.28	86.55 72.52	12.72 85.86	15.53	18.95 57.11	99.26 96.55	99.91 40.15	72.30 72.07
32	36	KAZAN FEDERAL UNIVERSITY	RU	84.96	39.96	90.31	37.23	35.25	31.96	48.92	93.68	93.60	70.11	71.40
33 34	29 31	TARAS SHEVCHENKO NATIONAL UNIVERSITY OF KYIV BAUMAN MOSCOW STATE TECHNICAL UNIVERSITY	UA RU	82.46 92.07	87.86 99.66	45.28 100.00	35.26 9.16	18.39 5.14	4.53 37.64	98.47 54.30	12.67 27.70	71.38 9.01	52.76 48.62	71.36 71.35
35	34	BUDAPEST UNIVERSITY OF TECHNOLOGY AND ECO- NOMICS	HU	71.29	80.83	11.89	91.71	62.94	3.45	24.41	41.95	77.63	97.82	70.99
36	46	ITMO UNIVERSITY	RU	44.52	60.13	95.26	83.56	32.96	70.06	94.13	82.20	90.90	53.94	70.07
37 38	44 32	PALACKÝ UNIVERSITY IN OLOMOUC VILNIUS GEDIMINAS TECHNICAL UNIVERSITY	CZ LT	62.85 65.02	54.89 87.53	43.18 29.26	51.87 60.81	98.83 86.61	83.99 41.48	55.21 39.73	42.21 62.06	95.77 52.28	91.51 47.78	69.14 67.20
39	37	UNIVERSITY OF DEBRECEN	HU	82.02	51.64	24.30	33.78	71.12	44.59	36.27	96.11	75.91	91.09	66.37
40	40	BABES-BOLYAI UNIVERSITY	RO	78.64	37.93	3.08	67.81	69.86	46.73	100.00	11.16	95.18	80.67	66.36
41	39 45	UNIVERSITY OF LATVIA NATIONAL UNIVERSITY OF SCIENCE AND TECHNOLOGY "MISIS"	LV RU	63.47 45.33	61.57 69.35	3.95 81.63	93.40 93.80	41.57 49.40	56.92 50.76	100.00 61.92	18.31 96.66	84.51 54.99	61.77 28.27	66.17 65.73
43=	41	HACETTEPE UNIVERSITY	TR	70.91	53.94	4.50	58.07	94.56	10.77	77.01	6.97	89.04	88.82	65.20
43=	58	RUDN UNIVERSITY	RU	59.76	78.92	94.05	11.20	12.24	39.13	1.03	99.24	83.47	79.43	65.20
45 46	47 43	PETER THE GREAT ST.PETERSBURG POLYTECHNIC UNIVERSITY WROCŁAW UNIVERSITY OF SCIENCE AND TECHNOLOGY	RU	60.46 63.74	51.35 62.30	89.18 27.34	42.10 77.89	35.13 47.59	56.24	36.89 88.33	98.63 13.82	74.33 86.40	80.53 49.74	64.97 64.87
46	38	UNIVERSITY OF ZAGREB	HR	77.74	46.97	29.80	51.31	49.78	3.91	51.65	2.81	99.96	83.36	64.72
48	49	SOFIA UNIVERSITY "ST. KLIMENT OHRIDSKI"	BG	60.98	76.95	61.37	13.37	47.95	5.29	83.79	23.50	79.73	62.56	64.00
49	52	AGH UNIVERSITY OF SCIENCE AND TECHNOLOGY	PL	42.86	62.42	25.13	94.18	45.90	7.84	95.64	6.11	80.01	95.10	61.73
50	53	KAUNAS UNIVERSITY OF TECHNOLOGY	LT	58.21	73.88	29.67	72.58	32.92	12.42	100.00	25.35	58.18	15.28	60.85

		Q3 HIGHER EDOCATION REFO	1111	L/ (1 O1	MINO	1112 20	/Z L V	ILINGI	NO LC) (O L		I VIII (L	. / (31/ (10 (11(11(1))
2021	2020	Institution Name	Country/ Territory	Academic Reputation	Employer Reputation	Faculty Student	Papers per Faculty	Citations per Paper	International Faculty	Staff with PhD	International Students	International Research Network	Web Impact	Overall
51	48	COMENIUS UNIVERSITY IN BRATISLAVA	SK	61.39	38.35	43.02	38.85	50.74	9.18	99.06	51.92	87.11	78.01	60.07
52	51	L.N. GUMILYOV EURASIAN NATIONAL UNIVERSITY	KZ	77.97	74.07	99.25	5.92	11.86	70.59	14.06	14.93	30.03	12.59	59.94
32	51	MOSCOW STATE INSTITUTE OF INTERNATIONAL RELA-		77.57	74.07	33.23	3.32	11.00	70.55	14.00	14.55	30.03	12.55	33.34
53	56	TIONS (MGIMO UNIVERSITY)	RU	60.91	89.94	100.00	5.55	11.18	50.69	62.29	82.91		37.55	59.85
54	60	ADAM MICKIEWICZ UNIVERSITY	PL	63.43	27.34	21.64	47.05	73.54	27.60	97.75	7.99	99.17	96.87	59.72
55	96	UNIVERSITY OF CYPRUS	CY	50.27	13.81	3.48	100.00	99.09	99.76	100.00	40.78	92.99	92.20	59.71
56	42	UNIVERSITY OF BUCHAREST	RO	80.15	53.65	5.07	58.03	45.44	6.27	12.58	4.19	75.79	70.61	59.48
57	54	RIGA TECHNICAL UNIVERSITY	LV	60.85	82.56	23.76	60.38	14.53	53.97	33.20	69.50	46.22	34.56	59.10
58	57	UNIVERSITY OF WROCLAW	PL	73.38	39.65	20.17	46.96	70.01	13.43	8.27	19.85	86.80	92.18	58.76
59	55	SLOVAK UNIVERSITY OF TECHNOLOGY IN BRATISLAVA	SK	46.30	59.21	41.01	80.65	29.45	6.90	98.70	7.27	68.26	58.83	58.48
60	63	UNIVERSITY OF BELGRADE	RS	69.39	29.21	2.45	62.76	65.29	11.23	50.23	12.77	99.82	93.75	58.26
61	50	CORVINUS UNIVERSITY OF BUDAPEST	HU	59.14	82.90	3.13	37.27	76.12	22.28	53.01	65.04	51.09	38.05	58.03
62	59	UNIVERSITY OF PÉCS CZECH UNIVERSITY OF LIFE SCIENCES IN PRAGUE	HU	66.15	38.05	37.69	22.02	67.47	15.09	49.93	93.91	69.94	73.59	56.62
63	65	UNIVERSITY OF CHEMISTRY AND TECHNOLOGY,	CZ	40.54	33.23	6.21	86.11	59.27	71.50	100.00	86.33	96.61	48.30	55.90
64	62	PRAGUE	CZ	31.90	33.14	99.96	90.64	94.08	68.30	12.08	90.92	47.65	34.70	54.85
65	61	VYTAUTAS MAGNUS UNIVERSITY	LT	54.02	51.67	9.17	58.68	17.62	65.63	80.65	51.71	68.53	33.97	53.43
66	67	NATIONAL TECHNICAL UNIVERSITY OF UKRAINE "KYIV	UA	61.25	83.01	41.08	14.66	5.31	2.15	60.96	7.28	19.63	68.46	53.17
67	68=	POLYTECHNIC INSTITUTE" V.N. KARAZIN KHARKIV NATIONAL UNIVERSITY	UA	61.27	57.37	80.64	16.82	6.70	2.67	7.87	94.30	51.77	14.51	52.28
68	66	ANKARA ÜNIVERSITESI	TR	71.87	34.68	12.10	15.82	49.90	8.38	15.03	13.63	86.95	83.81	51.54
69	73	SATBAYEV UNIVERSITY	KZ	68.23	81.88	68.99	9.16	6.57	5.65	1.00	6.28	12.63	2.95	50.23
		LOBACHEVSKY STATE UNIVERSITY OF NIZHNI NOVGO-												
70	64	ROD	RU	48.96	26.90	76.09	35.47	14.06	8.54	100.00	42.55	55.66	41.03	49.23
71	71	TALLINN UNIVERSITY	EE	40.85	35.44	8.55	88.63	61.12	83.37	6.03	53.77	67.75	49.01	48.43
72	70	UNIVERSITY OF MARIBOR	SI	39.46	21.47	37.47	69.63	93.65	6.08	23.55	14.18	94.85	45.09	48.29
73	72	UNIVERSITY POLITEHNICA OF BUCHAREST	RO	32.38	36.44	3.19	99.28	18.89	3.61	100.00	9.15	95.16	36.99	48.22
74	77=	TECHNICAL UNIVERSITY OF OSTRAVA	CZ	19.02	47.04	7.63	99.73	10.72	7.97	99.58	58.61	71.79	63.49	46.61
75 76	84 75	PLEKHANOV RUSSIAN UNIVERSITY OF ECONOMICS MENDEL UNIVERSITY IN BRNO	RU	37.22 31.62	68.51 21.08	46.68 42.21	13.79 68.65	37.50 44.17	37.85 34.56	67.83 88.49	48.79 82.23	23.67 67.06	49.61 34.46	46.41 45.95
77	80=	POZNAN UNIVERSITY OF TECHNOLOGY	PL	32.59	37.92	21.80	81.87	73.13	34.30	00.49	5.16	65.75	83.16	45.39
78	83	UNIVERSITY OF LODZ	PL	47.69	15.44	27.09	30.68	53.90	10.34	92.80	28.52	87.81	38.08	45.30
79	79	CRACOW UNIVERSITY OF TECHNOLOGY	PL	37.80	51.76	26.04	49.43	42.59	6.08	70.17	5.77	33.41	57.51	44.47
80	76	UNIVERSITY OF NOVA GORICA	SI	8.45	11.82	97.01	100.00	99.75	100.00	37.35	99.97	45.07	6.03	44.34
81	68=	ALEXANDRU IOAN CUZA UNIVERSITY	RO	41.48	25.47	3.52	55.52	27.97	15.15	100.00	21.52	63.34	66.32	43.42
82	105	KAZAKH NATIONAL PEDAGOGICAL UNIVERSITY ABAI	KZ	52.14	44.98	85.96	7.63	1.52	80.18	61.11	11.84	4.09	4.13	43.03
83	97	KAZAKH NATIONAL AGRARIAN UNIVERSITY	KZ	51.49	52.58	72.64	3.40	2.48	76.93	56.98	41.57	2.13	5.70	42.98
84	82	UNIVERSITY OF GDANSK	PL	52.91	11.76	21.19	32.11	61.63	20.43	5.03	6.44	88.31	70.04	42.86
85	88=	NICOLAUS COPERNICUS UNIVERSITY	PL	32.38	9.94	41.18	39.23	64.28	9.66	59.44	5.89	85.72	95.25	42.60
86	77=	UNIVERSITY OF SILESIA	PL	23.65	17.36	7.76	80.60	56.72		100.00	9.30	80.77	77.02	42.33
87	85	TOMAS BATA UNIVERSITY IN ZLIN	CZ	12.66	62.72	11.35	94.45	32.16	61.23	79.54	49.65	28.23	24.47	42.25
88	103	BELARUSIAN NATIONAL TECHNICAL UNIVERSITY	BY	40.41	88.36	43.65	2.93	6.54	7.44	1.02	34.16	13.77	22.77	41.24
89	108	GDANSK UNIVERSITY OF TECHNOLOGY	PL	27.96	28.88	18.53	87.95	62.13	8.22	1.00	13.53	79.19	34.87	41.02
90 91	88= 101=	SOUTHERN FEDERAL UNIVERSITY LODZ UNIVERSITY OF TECHNOLOGY	RU PL	40.45 19.69	13.27 27.95	83.34 32.46	20.86 82.98	8.29 51.65	10.84 7.68	31.71 40.93	53.67 9.07	60.34 79.91	61.12 29.18	40.73 40.33
92	94	KAZAKH-BRITISH TECHNICAL UNIVERSITY	KZ	49.20	73.91	37.13	10.18	7.75	77.32	1.00	3.00	4.25	3.38	40.09
		THE "GHEORGHE ASACHI" TECHNICAL UNIVERSITY OF							, , , , , , ,					
93	80=	IASI	RO	28.05	20.66	2.04	97.65	30.62		100.00	15.25	53.68	44.68	39.79
94	101=	WARSAW UNIVERSITY OF LIFE SCIENCES	PL	30.57	19.58	9.19	43.73	53.55	8.68	100.00	22.98	76.49	49.55	39.73
95	74	WEST UNIVERSITY OF TIMISOARA	RO	53.92	20.64	3.92	35.07	34.23	2.07	100.00	14.83	35.64	37.67	39.52
96	87	YILDIZ TECHNICAL UNIVERSITY	TR	23.40	52.04	3.38	54.44	71.95	5.42	00.11	16.35	63.75	57.20	39.31
97	95	SILESIAN UNIVERSITY OF TECHNOLOGY IN GLIWICE	PL	18.38	10.99	32.29	90.05	30.81	8.12	99.41	5.97	55.15	70.08	38.50
98 99	113= 93	NATIONAL UNIVERSITY LVIV POLYTECHNIC GAZI ÜNIVERSITESI	UA TR	36.23 45.26	51.70 23.49	50.80	14.65 29.43	7.86 65.20	1.09 10.44	62.72 4.86	3.14 6.72	40.61 67.88	6.50 67.02	38.44 38.41
100	93 91	UNIVERSITY OF PANNONIA	HU	20.18	12.36	26.17	82.16	89.19	10.44	33.62	26.88	82.85	24.31	38.41
100	91	CHITELOII I OI I MINIONIA	110	20.10	12.30	20.17	02.10	05.15		33.02	20.00	02.03	۱ د.۳.۵	30.33

2021	2020	Institution Name	Country/ Territory	Academic Reputation	Employer Reputation	Faculty Student	Papers per Faculty	Citations per Paper	International Faculty	Staff with PhD	International Students	International Research Network	Web Impact	Overall
101	92	NOVOSIBIRSK STATE TECHNICAL UNIVERSITY	RU	36.43	50.93	21.25	54.04	3.45	10.08	8.60	84.72	21.34	31.76	37.97
102	104	TECHNICAL UNIVERSITY OF KOSICE	SK	25.89	4.54	21.36	97.19	13.50	1.09	100.00	56.76	49.25	50.03	37.69
103	90	FAR EASTERN FEDERAL UNIVERSITY	RU	31.51	12.92	92.52	23.89	10.69	57.77	28.52	86.22	47.88	12.53	37.23
104	124	M.O.AUEZOV SOUTH KAZAKHSTAN STATE UNIVERSITY	KZ	43.10	39.97	95.25	2.34	1.41	63.47	1.05	50.81	4.25	2.86	36.78
105	98=	SAMARA NATIONAL RESEARCH UNIVERSITY (SAMARA UNIVERSITY)	RU	14.78	26.34	85.40	41.19	21.05	28.95	90.37	40.89	23.51	36.64	36.38
106	100	EGE ÜNIVERSITESI	TR	31.79	26.71	5.51	31.01	68.36	1.43	1.04	6.92	87.08	57.36	36.30
107	98=	NEW ECONOMIC SCHOOL, RUSSIA	RU	8.77	19.29	59.57	87.55	80.63	99.72	100.00	5.32	4.31	9.79	36.29
108	86	IVANE JAVAKHISHVILI TBILISI STATE UNIVERSITY	GE	29.67	31.40	97.41	4.76	9.73	10.77	76.15	7.25	20.46	28.14	36.10
109	110	SZENT ISTVÁN UNIVERSITY GÖDÖLLŐ	HU	21.25	20.63	40.23	25.64	70.96	8.78	77.21	58.95	53.96	25.51	35.31
110		CYPRUS UNIVERSITY OF TECHNOLOGY	CY	1.21		24.55	97.83	99.90	99.11	76.78	56.58	51.14	44.38	35.09
111	112	TECHNICAL UNIVERSITY OF LIBEREC	CZ	19.88	23.91	38.21	79.09	15.63	53.71	43.13	30.24	37.32	23.53	34.84
112	116	KLAIPEDA UNIVERSITY	LT	24.77	18.60	59.06	35.32	73.98	26.77	40.33	17.24	40.19	16.17	34.63
113	115	LITHUANIAN UNIVERSITY OF HEALTH SCIENCES	LT	15.58	17.55	100.00	20.62	75.03	2.51	10.83	100.00	31.48	38.40	34.57
114	117=	UNIVERSITY OF WEST BOHEMIA	CZ	27.68	6.84	8.96	89.98	26.66	2.5	1.00		70.28	67.43	33.68
115	128=	NATIONAL TECHNICAL UNIVERSITY "KHARKIV POLY- TECHNIC INSTITUTE"	UA	26.37	44.45	74.99	9.93	4.62	2.56	45.66	30.46	12.62	19.90	33.19
116	128=	SOUTH URAL STATE UNIVERSITY	RU	32.95	25.02	43.89	19.87	6.54	6.89	45.14	46.46	29.97	49.14	32.92
117	142=	ALTAI STATE UNIVERSITY	RU	15.31	38.96	87.31	8.88	7.05	19.20	70.90	69.87	10.24	29.50	32.91
118	117=	SUMY STATE UNIVERSITY	UA	16.76	23.79	60.06	17.54	15.25	5.45	87.34	83.68	31.98	42.87	32.50
119	133=	UNIVERSITY OF NOVI SAD	RS	27.94	11.43	14.35	26.69	48.71		1.00		96.14	66.90	32.47
120	119	TECHNICAL UNIVERSITY OF CLUJ-NAPOCA	RO	23.97	15.51	7.26	52.72	17.40	2.72	96.73	5.53	55.52	45.87	32.29
121	141	RIGA STRADINS UNIVERSITY	LV	31.91	41.72	12.97	8.78	98.23	32.91	3.58	96.96	10.73	9.71	32.22
122	123	UNIVERSITY OF SOUTH BOHEMIA	CZ	24.58	2.38	9.20	82.03	92.61				64.80	37.98	32.21
123	121	UNIVERSITY OF MISKOLC	HU	26.39	33.29	55.48	15.31	15.57	16.50	12.38	9.09	40.94	41.79	32.10
124	111	POZNAN UNIVERSITY OF LIFE SCIENCES	PL	23.83	8.99	99.97	29.32	53.22			3.08	46.95	7.88	31.91
125	106=	UNIVERSITY OF SPLIT	HR	22.85	3.02	2.56	62.43	36.42	18.66	83.16	6.54	66.56	42.61	31.54
126	106=	UNIVERSITY OF NICOSIA	CY	10.70	9.35	61.32	31.27	80.19	98.32	19.95	100.00	39.59	19.50	31.41
127	122	SIBERIAN FEDERAL UNIVERSITY	RU	29.51	13.37	10.07	19.67	12.99	71.94	100.00	13.66	37.31	63.18	31.35
128	113=	UNIVERSITY OF RIJEKA	HR	23.37	5.92	66.35	26.69	28.09				75.78	50.23	31.15
129	130	UNIVERSITY OF PARDUBICE	CZ	22.34	8.98	18.56	95.45	46.29			20.75	46.05	20.81	30.49
130	109	POLYTECHNIC UNIVERSITY OF TIMIŞOARA	RO	14.99	19.54	7.04	74.77	21.42	2.01	100.00	5.50	35.93	34.74	30.27
131	185	RUSSIAN-ARMENIAN (SLAVONIC) STATE UNIVERSITY	AM	18.58	49.97	29.08	8.06	6.72	50.95	72.12	98.33	5.59	5.42	29.85
132	142=	MYKOLAS ROMERIS UNIVERSITY	LT	15.45	29.78	6.59	36.42	84.48	24.53	53.70	64.94	19.00	27.98	29.37
133	133=	UNIVERSITY OF PRIMORSKA	SI	14.66	4.77	12.75	71.33	89.51			44.17	68.12	19.89	29.17
134	126	SS. CYRIL AND METHODIUS UNIVERSITY OF SKOPJE	MK	10.60	2.52	5.12	23.24	43.01	52.06	100.00	64.67	88.20	31.51	28.99
135	152	KAZAKH NATIONAL MEDICAL UNIVERSITY (KAZNMU)	KZ	28.94	32.31	83.93	1.83	6.25	21.46	1.00	58.56	2.52	7.09	28.68
136	140	THE RUSSIAN PRESIDENTIAL ACADEMY OF NATIONAL ECONOMY AND PUBLIC ADMINISTRATION	RU	21.63	29.29	56.81	4.64	8.34	7.96	90.11	7.85	5.52	45.12	28.60
137	149	NJSC KIMEP UNIVERSITY	KZ	26.70	54.35	11.34	19.13	9.46	99.36	1.36	44.27	2.77	5.50	28.59
138	163	AMERICAN UNIVERSITY OF CENTRAL ASIA	KG	29.77	13.44	87.41	5.19		98.98	1.00	95.45	5.39	5.31	28.57
139	154	SECHENOV UNIVERSITY	RU	22.21	17.28	55.90	14.29	5.87	35.81	63.50	75.68	28.10	4.56	28.40
140	158=	BELARUSIAN STATE UNIVERSITY OF INFORMATICS AND RADIOELECTRONICS	ВҮ	22.88	73.82	15.34	6.21	6.60	4.42	1.00	14.28	9.56	12.83	28.18
141	131	NATIONAL RESEARCH SARATOV STATE UNIVERSITY	RU	18.85	8.47	99.09	13.84	15.29	8.35	12.02	36.88	32.07	37.12	28.15
142	147	UNIVERSITY OF NIŠ	RS	18.36	9.83	10.59	37.03	55.79			18.59	87.59	37.53	28.07
143	145=	SAINT PETERSBURG ELECTROTECHNICAL UNIVERSITY ETU-LETI	RU	18.28	15.72	63.69	36.27	2.44	17.47	50.93	82.20	10.89	20.08	27.80
144	120	UNIVERSITY OF SARAJEVO	ВА	18.60	14.91	20.95	10.87	44.61	28.99	23.67	18.45	75.97	37.22	27.72
145	161	UNIVERSITY OF OSTRAVA	CZ	25.17	3.03	18.91	39.28	29.75	63.81	1.00	22.40	68.15	24.23	27.61
146	150	PAVOL JOSEF SAFARIK UNIVERSITY	SK	16.30		31.78	47.84	44.56	5.75		87.85	66.86	28.35	27.42
147	132	DOKUZ EYLÜL ÜNIVERSITESI	TR	18.26	20.01	1.96	25.83	67.26	8.51	1.00	1.27	59.10	70.84	27.26
148	137=	ERCIYES ÜNIVERSITESI	TR	10.22	4.50	2.43	42.56	94.26	15.94	87.01	7.43	47.76	48.01	27.17
149	151	E.A.BUKETOV KARAGANDA STATE UNIVERSITY	KZ	41.66	38.17	26.28	6.49	1.85	34.75	1.00	7.04	2.83	7.84	27.15
150	133=	IZMIR YÜKSEK TEKNOLOJI ENSTITÜSÜ (IYTE)	TR	17.62	7.86	16.67	72.17	86.33	17.19	1.28	8.64	24.90	38.50	27.06

			Country/ Territory	c Reputation	⁻ Reputation	Student	er Faculty	per Paper	onal Faculty	PhD	onal Students	onal Research	act	
55	0		untry/	Academic	Employer	Faculty St	pers p	Citations	Internationa	Staffwith	International	International Network	b Impa	Overall
202	2020	Institution Name	Cou	Aca	Emp	Fact	Рар	Cita	Inte	Staf	Inte	Inte Net	Web	Ove
151	158=	MEDICAL UNIVERSITY SOFIA	BG	10.86	19.45	100.00	5.19	42.71	4.76	1.00	100.00	21.98	7.65	26.92
152	153	MOSCOW AVIATION INSTITUTE (NATIONAL RESEARCH UNIVERSITY)	RU	13.50	22.11	87.92	9.52	5.30	12.63	82.22	29.62	4.49	18.36	26.88
153	136	GEBZE YÜKSEK TEKNOLOJI ENSTITÜSÜ (GYTE)	TR	8.26	3.05	28.17	74.32	87.96	13.63	5.91	4.72	46.01	28.39	26.33
154		SLOVAK UNIVERSITY OF AGRICULTURE IN NITRA	SK	4.11	29.69	16.25	40.67	39.52	27.36	100.00	6.71	20.20	34.13	26.24
155	125	NATIONAL UNIVERSITY OF KYIV-MOHYLA ACADEMY (NAUKMA)	UA	22.62	56.61	20.09	3.36	24.70	8.24	4.18	2.53	7.22	27.76	26.08
156	148	ANADOLU UNIVERSITY	TR	14.25	14.48	22.89	20.04	85.58	4.61	1.03	8.32	34.65	87.00	25.71
157	174=	FINANCIAL UNIVERSITY UNDER THE GOVERNMENT OF THE RUSSIAN FEDERATION	RU	15.52	32.89	24.39	8.11	19.26	4.55	84.49	16.28	2.29	62.43	25.30
158	137=	UNIVERSITY DUNAREA DE JOS OF GALATI	RO	11.15	3.73	2.76	52.69	30.19	1.98	100.00	90.84	34.82	28.77	25.13
159	188	IMMANUEL KANT BALTIC FEDERAL UNIVERSITY	RU	15.88	4.56	63.01	13.55	11.85	27.23	83.99	43.29	20.95	22.42	24.82
160 161	145= 165	VORONEZH STATE UNIVERSITY UNIVERSITY OF ŽILINA	RU SK	29.08 16.91	7.06 1.00	23.88 11.67	13.62 89.35	3.47 18.86	13.33 13.29	57.83 23.66	54.74 5.76	23.08 38.30	41.38 22.67	24.74 24.65
		D. SERIKBAYEV EAST KAZAKHSTAN STATE TECHNICAL		28.86	23.35	83.42	3.66	3.49	7.01	1.00	4.75			
162	190=	UNIVERSITY	KZ					3.49				1.93	3.36	24.62
163 164	166 144	SARAJEVO SCHOOL OF SCIENCE AND TECHNOLOGY UNIVERSITY OF SUCEAVA	BA RO	4.93 12.98	25.09 5.04	94.58 4.69	10.60 39.56	69.46	72.41 6.62	35.72 100.00	67.82 55.44	25.59	3.75 10.94	24.17 24.13
165	173	SAINT-PETERSBURG MINING UNIVERSITY	RU	14.54	20.06	19.57	32.92	14.38	39.39	100.00	39.14	4.79	12.94	24.10
166	127	ISTANBUL BILGI ÜNIVERSITESI	TR	15.51	34.29	3.22	16.92	79.42	28.21	1.43	23.84	18.83	29.64	23.89
167	155=	BUCHAREST UNIVERSITY OF ECONOMIC STUDIES	RO	10.99	34.47	2.90	15.94	17.55		100.00	8.76	13.41	51.50	23.73
168	167	BELGOROD STATE UNIVERSITY GUBKIN RUSSIAN STATE UNIVERSITY OF OIL AND GAS	RU	12.94	2.60	34.44	22.12	25.51	9.15	80.13	85.65	16.66	51.97	23.61
169	182	(NATIONAL RESEARCH UNIVERSITY)	RU	8.73	20.92	67.97	12.27	7.39	1.73	78.49	20.04	8.20	29.51	23.60
170	164	NATIONAL RESEARCH UNIVERSITY "MOSCOW POWER ENGINEERING INSTITUTE"	RU	14.62	17.65	8.68	37.54	3.00	21.69	82.31	48.62	24.67	18.59	23.59
171	177=	ATATURK UNIVERSITY	TR	15.22	6.28	1.13	36.40	72.83	10.89	1.66	6.08	52.52	57.09	23.46
172	160	MENDELEEV UNIVERSITY OF CHEMICAL TECHNOLOGY OF RUSSIA	RU	12.20	13.99	49.06	43.43	5.69	1.51	73.77	17.00	9.19	12.57	23.31
173	201-210	SZÉCHENYI ISTVÁN UNIVERSITY	HU	17.14	43.45	16.54	7.55	16.81	98.58	2.43	26.07	3.28	18.60	23.18
174	168=	EASTERN MEDITERRANEAN UNIVERSITY	NCY	7.68	8.88	6.63	16.28	96.16	100.00	1.00	100.00	39.47	26.52	23.10
175	211-220	KHOJA AKHMET YASSAWI INTERNATIONAL KA- ZAKH-TURKISH UNIVERSITY	KZ	24.37	16.77	61.99	6.64	1.60	18.89	1.00	74.99	10.98	3.66	22.87
176	168=	UNIVERSITY OF HRADEC KRALOVE	CZ	17.18	7.07	25.25	41.54	19.95	62.82	23.20	17.76	27.94	20.59	22.82
177	170	AMERICAN UNIVERSITY IN BULGARIA	BG	7.50	39.82	100.00	3.01				11.40		6.20	22.68
178 179	301-350 171	UNIVERSITY OF KRAGUJEVAC YEREVAN STATE UNIVERSITY	RS AM	11.75 25.22	5.51 24.11	10.12 24.98	39.83 12.13	50.33 9.58		21.84	1.23	64.81 35.34	26.97 19.06	22.66 22.63
180	197=	KARAGANDA STATE TECHNICAL UNIVERSITY	KZ	22.24	21.87	79.31	3.86	1.33	18.59	1.01	18.17	1.00	8.88	22.50
181	201-210	NATIONAL UNIVERSITY OF LIFE AND ENVIRONMENTAL	UA	14.21	20.22	38.66	4.95	11.86	1.64	100.00	2.70	20.97	8.45	22.44
182	181	SCIENCES OF UKRAINE PERM NATIONAL RESEARCH POLYTECHNIC UNIVERSITY	RU	10.12	5.20	66.63	21.94	2.65	4.94	86.68	25.71	13.12	25.21	22.28
183	190=	KYRGYZ-TURKISH MANAS UNIVERSITY	KG	37.45	10.79	14.94	6.20	8.41	99.98	5.89	57.30	1.64	7.61	22.24
184	172	UNIVERSITY OF ZIELONA GÓRA (UNIWERSYTET ZIELO- NOGÓRSKI)	PL	9.95	16.97	26.53	30.23	34.86		1.00	2.37	49.30	36.55	22.20
185	193	NOGORSKI) KAZAN NATIONAL RESEARCH TECHNICAL UNIVERSITY	RU	10.13	9.45	69.01	16.89	9.32	26.59	72.03	52.74	3.76	13.73	22.17
186	177=	CONSTANTINE THE PHILOSOPHER UNIVERSITY	SK	5.82	1.36	14.58	35.46	87.67	18.16	100.00	7.71	26.40	15.63	22.00
187	187	AKDENIZ ÜNIVERSITESI	TR	15.27	8.18	2.43	20.62	65.59	2.05	1.00	1.38	54.41	49.11	21.31
188	177=	CUKUROVA UNIVERSITY	TR	13.98	2.80	2.24	28.73	70.45	9.23	90.52	14.17	26.08	14.48	21.29
189	184	NATIONAL RESEARCH UNIVERSITY OF ELECTRONIC TECHNOLOGY - MIET	RU	5.17	4.06	40.52	94.82	2.88	4.06	6.24	14.51	24.14	10.63	21.23
190	137=	TRANSILVANIA UNIVERSITY OF BRASOV	RO	13.82	9.15	2.37	27.65	20.10	6.13	44.39	4.41	56.83	30.13	21.12
191	195=	YANKA KUPALA STATE UNIVERSITY OF GRODNO	BY	22.95	29.10	36.48	2.76	3.52	2.07	1.51	36.74	5.89	20.23	20.90
192 193	189 183	OZYEGIN UNIVERSITY ABDULLAH GUL UNIVERSITY	TR TR	9.28 1.51	16.77 1.27	7.20 10.64	33.07 71.93	96.54 99.97	39.71 78.90	5.47 13.74	12.67 33.25	15.90 12.47	24.71 11.49	20.85 20.71
194	201-210	KAZAN NATIONAL RESEARCH TECHNOLOGICAL UNI-	RU	10.63	13.60	33.57	14.82	10.35	5.16	83.93	68.91	14.94	8.72	20.68
		VERSITY MOSCOW STATE LINIVERSITY OF FOOD PRODUCTION										14.34		
195 196	199= 186	MOSCOW STATE UNIVERSITY OF FOOD PRODUCTION TOMSK STATE PEDAGOGICAL UNIVERSITY	RU	8.75 6.27	17.68 5.98	96.58 12.64	2.75	5.27 92.41	54.48 26.90	1.00 83.22	19.67 25.33	12.16	17.12 27.95	20.54 20.48
197	221-230	ALMATY TECHNOLOGICAL UNIVERSITY	KZ	13.45	12.75	97.51	4.28	1.00	58.95	1.00	9.12	2.55	1.93	20.33
198	211-220	MOSCOW STATE UNIVERSITY OF CIVIL ENGINEERING	RU	10.26	17.86	45.45	34.73	4.42	4.04	24.89	41.10	9.82	8.92	20.08
199	201-210	HERZEN STATE PEDAGOGICAL UNIVERSITY OF RUSSIA	RU	13.23	4.63	28.15	5.91	4.92	2.88	89.05	56.61	25.93	29.47	19.93
200	201-210	PERM STATE UNIVERSITY	RU	19.94	4.35	54.05	12.83	5.17	14.16	51.33	7.25	6.78	18.68	19.89



REINTRODUCING QS IN CONVERSATION

An online series bringing together higher education's thought leaders



201-210 157 201-210 211-22 201-210 194 201-210 180 201-210 211-22 201-210 211-22 201-210 221-23 201-210 221-23 201-210 176 211-220 201-21 211-220 201-21 211-220 21-23 211-220 221-23 211-220 221-23 211-220 195= 211-220 195= 211-220 251-30 221-230 251-30 221-230 221-23 221-230 241-25 221-230 241-25 221-230 241-25 221-230 211-22 221-230 211-22 221-230 211-22 221-230 221-23 221-230 221-23 221-230 221-23 221-230 221-23 221-230 221-23	PÁZMÁNY PÉTER CATHOLIC UNIVERSITY SOUTH EAST EUROPEAN UNIVERSITY TOBB UNIVERSITY OF ECONOMICS AND TECHNOLOGY TYUMEN STATE UNIVERSITY UNIVERSITY OF OPOLE UNIVERSITY OF RZESZÓW UNIVERSITY OF SIBIU BAHCESEHIR UNIVERSITY BAKU STATE UNIVERSITY GALATASARAY ÜNIVERSITSI LATVIA UNIVERSITY OF LIFE SCIENCES AND TECHNOLOGIES OGAREV MORDOVIA STATE UNIVERSITY OMSK STATE TECHNICAL UNIVERSITY RUSSIAN STATE UNIVERSITY FOR THE HUMANITIES TECHNICAL UNIVERSITY OF LUBLIN UNIVERSITY OF BIALYSTOK UNIVERSITY OF BIALYSTOK UNIVERSITY OF CRAIOVA AZERBAIJAN STATE UNIVERSITY OF ECONOMICS BELARUSIAN STATE TECHNOLOGICAL UNIVERSITY CANKAYA ÜNIVERSITESI IZMIR EKONOMI UNIVERSITESI KAZAKH ABLAI KHAN UNIVERSITY OF INTERNATIONAL RELATIONS AND WORLD LANGUAGES SAINT-PETERSBURG STATE INSTITUTE OF TECHNOLOGY	CY TR UA HU MK TR RU PL RO TR AZ TR LV RU RU PL RO AZ BY TR KZ RU	19.42 - - 15.23 14.34 - 22.76 - 18.41 - 22.97 15.77 20.67 - 20.96 14.75 - -		95.50 15.51 - - 58.54 29.79 14.71 - 13.27 14.51 - 31.05 98.11 15.73 - 26.07 - 14.20 12.76 - 34.01	44.23 14.76 - 18.01 15.31 56.58 - 18.20 20.62 34.35 38.62 - 17.22 47.13 - - 39.05 24.12 38.19 - - 59.42 17.75	71.13 63.98 90.86 69.00 84.61 63.65 8.46 22.98 25.95 - 60.46 14.74 100.00 - - - - 35.79 41.54 - - 99.79 84.53	99.52 11.23 8.87 100.00 12.55 18.79 10.88 - 23.14 68.02 6.94 - 7.05	41.73 8.57 - 6.80 100.00 18.06 3.50 77.84 100.00 35.98 91.40 9.42 93.18 - 66.59	10.52 - 15.17 100.00 - 32.76 27.31 - 67.10 	27.55 51.86 - 16.76 12.19 17.52 30.67 27.87 65.37 14.23 16.74 13.02 - 26.38 15.61 - - 23.65 21.35 16.35 - - 24.23 27.01	12.00 65.09 - 18.29 - 26.52 21.45 21.73 14.47 28.69 28.35 - 14.46 16.79 18.35 28.18 19.92 28.20 - 16.59 19.56 24.63	18.7 - 19.82 18.7 - 19.82 18.17 - 18.65 18.17 - 18.65
201-210 211-22 201-210 194 201-210 180 201-210 211-22 201-210 211-22 201-210 176 201-210 176 211-220 201-21 211-220 197= 211-220 201-21 211-220 221-23 211-220 221-23 211-220 221-23 211-220 195= 211-220 190= 221-230 251-30 221-230 221-23 221-230 221-23 221-230 241-25 221-230 241-25 221-230 211-22 221-230 211-22 221-230 211-22 221-230 211-22 221-230 211-22 221-230 211-22 221-230 211-22 221-230 211-22 221-230 211-22 221-230 211-22 2	NATIONAL BOHDAN KHMELNYTSKY UNIVERSITY OF CHERKASY PÁZMÁNY PÉTER CATHOLIC UNIVERSITY SOUTH EAST EUROPEAN UNIVERSITY TOBB UNIVERSITY OF ECONOMICS AND TECHNOLOGY TYUMEN STATE UNIVERSITY UNIVERSITY OF OPOLE UNIVERSITY OF SIBIU BAHCESEHIR UNIVERSITY BAKU STATE UNIVERSITY GALATASARAY ÜNIVERSITY GALATASARAY ÜNIVERSITSI LATVIA UNIVERSITY OF LIFE SCIENCES AND TECHNOLOGIES OGAREV MORDOVIA STATE UNIVERSITY RUSSIAN STATE TECHNICAL UNIVERSITY RUSSIAN STATE UNIVERSITY FOR THE HUMANITIES TECHNICAL UNIVERSITY OF LUBLIN UNIVERSITY OF BIALYSTOK UNIVERSITY OF CRAIOVA AZERBAIJAN STATE UNIVERSITY OF ECONOMICS BELARUSIAN STATE TECHNOLOGICAL UNIVERSITY CANKAYA ÜNIVERSITESI IZMIR EKONOMI UNIVERSITY OF INTERNATIONAL RELATIONS AND WORLD LANGUAGES SAINT-PETERSBURG STATE INSTITUTE OF TECHNOLOGY	HU MK TR RU PL RO TR LV RU RU PL RO AZ BY TR KZ	15.23 14.34 - 22.76 - 18.41 - 22.97 15.77 20.67 - 20.96 14.75 -	- 16.81 15.33 - 9.84 - - 32.49 28.92 -	15.51 - 58.54 29.79 14.71 - 13.27 14.51 - 31.05 98.11 15.73 - 26.07 - 14.20 12.76	18.01 15.31 56.58 - 18.20 20.62 34.35 38.62 - 17.22 47.13 - - 39.05 24.12 38.19 - - 59.42	90.86 69.00 84.61 63.65 8.46 22.98 25.95 - 60.46 14.74 100.00 - - - 35.79 41.54 - - 99.79	8.87 100.00 12.55 18.79 10.88 - 23.14 68.02 6.94 - 7.05	- 6.80 100.00 18.06 3.50 77.84 100.00 35.98 91.40 9.42 93.18 - 66.59	59.35 73.32 13.85 32.76	16.76 12.19 17.52 30.67 27.87 65.37 14.23 16.74 13.02 - 26.38 15.61 - 23.65 21.35 16.35 -	18.29 - 26.52 21.45 21.73 14.47 28.69 28.35 - 14.46 16.79 18.35 28.18 19.92 28.20 - 16.59 19.56 24.63	18.7 - 19.82 18.7 - 19.82 18.17 - 18.65 18.17 - 18.65
201-210 194 201-210 180 201-210 211-22 201-210 211-22 201-210 221-23 201-210 176 211-220 201-21 211-220 197= 211-220 201-21 211-220 221-23 211-220 221-23 211-220 195= 211-220 195= 211-220 190= 221-230 251-30 221-230 221-23 221-230 241-25 221-230 241-25 221-230 211-22 221-230 211-22 221-230 211-22 221-230 211-22 221-230 211-22 221-230 211-22 221-230 211-22 221-230 211-22 221-230 211-22 221-230 211-22 221-230 211-22 221-230 211-21	CHERKASY PÁZMÁNY PÉTER CATHOLIC UNIVERSITY SOUTH EAST EUROPEAN UNIVERSITY TOBB UNIVERSITY OF ECONOMICS AND TECHNOLOGY TYUMEN STATE UNIVERSITY UNIVERSITY OF OPOLE UNIVERSITY OF RZESZÓW UNIVERSITY OF SIBIU BAHCESEHIR UNIVERSITY BAKU STATE UNIVERSITY GALATASARAY ÜNIVERSITY GALATASARAY ÜNIVERSITSI LATVIA UNIVERSITY OF LIFE SCIENCES AND TECHNOLOGIES OGAREV MORDOVIA STATE UNIVERSITY RUSSIAN STATE TECHNICAL UNIVERSITY RUSSIAN STATE UNIVERSITY FOR THE HUMANITIES TECHNICAL UNIVERSITY OF LUBLIN UNIVERSITY OF BIALYSTOK UNIVERSITY OF CRAIOVA AZERBAIJAN STATE UNIVERSITY OF ECONOMICS BELARUSIAN STATE TECHNOLOGICAL UNIVERSITY CANKAYA ÜNIVERSITESI IZMIR EKONOMI UNIVERSITSI KAZAKH ABLAI KHAN UNIVERSITY OF INTERNATIONAL RELATIONS AND WORLD LANGUAGES SAINT-PETERSBURG STATE INSTITUTE OF TECHNOLOGY	HU MK TR RU PL RO TR AZ TR LV RU RU PL RO AZ BY TR TR KZ	15.23 14.34 - 22.76 - 18.41 - 22.97 15.77 20.67 - 20.96 14.75 -	- 16.81 15.33 - 9.84 - - 32.49 28.92 -	15.51 - 58.54 29.79 14.71 - 13.27 14.51 - 31.05 98.11 15.73 - 26.07 - 14.20 12.76	18.01 15.31 56.58 - 18.20 20.62 34.35 38.62 - 17.22 47.13 - - 39.05 24.12 38.19 - - 59.42	69.00 84.61 63.65 8.46 22.98 25.95 - 60.46 14.74 100.00 - - 35.79 41.54 - 99.79	100.00 12.55 18.79 10.88 - 23.14 68.02 6.94 - 7.05	100.00 18.06 3.50 77.84 100.00 35.98 91.40 9.42 93.18 - 66.59 100.00 7.54	100.00 - 32.76 27.31 - 67.10 - - 59.35 73.32 13.85 32.21	16.76 12.19 17.52 30.67 27.87 65.37 14.23 16.74 13.02 - 26.38 15.61 - 23.65 21.35 16.35 - 24.23	18.29 - 26.52 21.45 21.73 14.47 28.69 28.35 - 14.46 - 53.46 16.79 18.35 28.18 19.92 28.20 - 16.59 19.56 24.63	18.7 - 19.82 18.7 - 19.82 18.7 - 19.82 18.7 - 19.82 18.7 - 19.82 18.7 - 19.82 18.7 - 19.82 18.17 - 18.65 18.17 - 18.65
201-210 201-210 180 201-210 211-22 201-210 162 201-210 176 211-220 201-21 211-220 201-21 211-220 174= 211-220 201-21 211-220 221-23 211-220 221-23 211-220 195= 211-220 190= 221-230 251-30 221-230 221-23 221-230 241-25 221-230 241-25 221-230 211-22 221-230 211-22 221-230 211-22 221-230 211-22 221-230 211-22 221-230 211-22 221-230 211-22 221-230 211-22 221-230 211-22 221-230 211-22 221-230 211-22 221-230 211-22 221-230 211-22 221-230 <	TOBB UNIVERSITY OF ECONOMICS AND TECHNOLOGY TYUMEN STATE UNIVERSITY UNIVERSITY OF OPOLE UNIVERSITY OF RZESZÓW UNIVERSITY OF SIBIU BAHCESEHIR UNIVERSITY BAKU STATE UNIVERSITY GALATASARAY ÜNIVERSITY GALATASARAY ÜNIVERSITSI LATVIA UNIVERSITY OF LIFE SCIENCES AND TECHNOLOGIES OGAREV MORDOVIA STATE UNIVERSITY RUSSIAN STATE UNIVERSITY FOR THE HUMANITIES TECHNICAL UNIVERSITY OF LUBLIN UNIVERSITY OF BIALYSTOK UNIVERSITY OF BIALYSTOK UNIVERSITY OF GEONOMICS BELARUSIAN STATE UNIVERSITY OF ECONOMICS BELARUSIAN STATE TECHNOLOGICAL UNIVERSITY CANKAYA ÜNIVERSITESI IZMIR EKONOMI UNIVERSITESI KAZAKH ABLAI KHAN UNIVERSITY OF INTERNATIONAL RELATIONS AND WORLD LANGUAGES SAINT-PETERSBURG STATE INSTITUTE OF TECHNOLOGY	MK TR RU PL RO TR AZ TR LV RU RU PL RO AZ BY TR KZ	15.23 14.34 - 22.76 - 18.41 - 22.97 15.77 20.67 - 20.96 14.75 -	- 16.81 15.33 - 9.84 - - 32.49 28.92 -	58.54 29.79 14.71 - 13.27 14.51 - 31.05 98.11 15.73 - 26.07 - 14.20 12.76 -	15.31 56.58 - 18.20 20.62 34.35 38.62 - 17.22 47.13 - - 39.05 24.12 38.19 - - 59.42	84.61 63.65 8.46 22.98 25.95 - 60.46 14.74 100.00 - - - 35.79 41.54 - - 99.79	12.55 18.79 10.88 - 23.14 68.02 6.94 - 7.05	100.00 18.06 3.50 77.84 100.00 35.98 91.40 9.42 93.18 - 66.59 100.00 7.54	100.00 - 32.76 27.31 - 67.10 - - 59.35 73.32 13.85 32.21	12.19 17.52 30.67 27.87 65.37 14.23 16.74 13.02 - 26.38 15.61 - 23.65 21.35 16.35 -	26.52 21.45 21.73 14.47 28.69 28.35 - 14.46 - 53.46 16.79 18.35 28.18 19.92 28.20 - 16.59 19.56 24.63	18.7 - 19.82 18.7 - 19.82 18.7 - 19.82 18.7 - 19.82 18.7 - 19.82 18.7 - 19.82 18.17 - 18.65 18.17 - 18.65
201-210 180 201-210 211-22 201-210 162 201-210 221-23 201-210 176 211-220 201-21 211-220 201-21 211-220 201-21 211-220 201-21 211-220 221-23 211-220 221-23 211-220 195= 211-220 190= 221-230 221-23 221-230 221-23 221-230 221-23 221-230 241-25 221-230 241-25 221-230 211-22 221-230 211-22 221-230 211-22 221-230 211-22 221-230 211-22 221-230 211-22 221-230 211-22 221-230 211-22 221-230 211-22 221-230 211-22 221-230 211-22 221-230 211-22 221-230 211-22 221-230 201-21 221-230 221-23 231-240 201-21	TOBB UNIVERSITY OF ECONOMICS AND TECHNOLOGY TYUMEN STATE UNIVERSITY UNIVERSITY OF OPOLE UNIVERSITY OF OPOLE UNIVERSITY OF SIBIU BAHCESEHIR UNIVERSITY BAKU STATE UNIVERSITY GALATASARAY ÜNIVERSITSI LATVIA UNIVERSITY OF LIFE SCIENCES AND TECHNOLOGIES OGAREV MORDOVIA STATE UNIVERSITY OMSK STATE TECHNICAL UNIVERSITY RUSSIAN STATE UNIVERSITY FOR THE HUMANITIES TECHNICAL UNIVERSITY OF LUBLIN UNIVERSITY OF BIALYSTOK UNIVERSITY OF GRAIOVA AZERBAIJAN STATE UNIVERSITY OF ECONOMICS BELARUSIAN STATE TECHNOLOGICAL UNIVERSITY CANKAYA ÜNIVERSITESI IZMIR EKONOMI UNIVERSITESI KAZAKH ABLAI KHAN UNIVERSITY OF INTERNATIONAL RELATIONS AND WORLD LANGUAGES SAINT-PETERSBURG STATE INSTITUTE OF TECHNOLOGY	TR RU PL RO TR AZ TR LV RU RU PL RO AZ BY TR KZ	14.34 - 22.76 - 18.41 - - 22.97 15.77 20.67 - 20.96 14.75 - - 22.34	- 16.81 15.33 - 9.84 - - 32.49 28.92 -	29.79 14.71 13.27 14.51 - 31.05 98.11 15.73 - 26.07 - 14.20 12.76	56.58 - 18.20 20.62 34.35 38.62 - 17.22 47.13 - 39.05 24.12 38.19 - 59.42	63.65 8.46 22.98 25.95 - 60.46 14.74 100.00 - - - 35.79 41.54 - 99.79	12.55 18.79 10.88 - 23.14 68.02 6.94 - 7.05	18.06 3.50 77.84 100.00 35.98 91.40 9.42 93.18 - 66.59	59.35 73.32 13.85 32.21	17.52 30.67 27.87 65.37 14.23 16.74 13.02 - 26.38 15.61 - 23.65 21.35 16.35 - 24.23	26.52 21.45 21.73 14.47 28.69 28.35 - 14.46 - 53.46 16.79 18.35 28.18 19.92 28.20 - 16.59 19.56 24.63	18.7 - 19.82 18.7 - 19.82 18.7 - 19.82 18.7 - 19.82 18.7 - 19.82 18.17 - 18.65 18.17 - 18.65 18.18 - 18.65 18.18 - 18.65 18.19 - 18.65 18.19 - 18.65 18.10 - 18.65
201-210 211-22 201-210 162 201-210 221-23 201-210 176 211-220 201-21 211-220 197= 211-220 201-21 211-220 201-21 211-220 221-23 211-220 195= 211-220 190= 221-230 251-30 221-230 221-23 221-230 221-23 221-230 241-25 221-230 241-25 221-230 211-22 221-230 211-22 221-230 211-22 221-230 211-22 221-230 211-22 221-230 211-22 221-230 211-22 221-230 211-22 221-230 211-22 221-230 201-21 221-230 201-21 221-230 201-21 221-230 201-21 221-230 201-21	TYUMEN STATE UNIVERSITY UNIVERSITY OF OPOLE UNIVERSITY OF RZESZÓW UNIVERSITY OF SIBIU BAHCESEHIR UNIVERSITY BAKU STATE UNIVERSITY GALATASARAY ÜNIVERSITESI LATVIA UNIVERSITY OF LIFE SCIENCES AND TECHNOLOGIES OGAREV MORDOVIA STATE UNIVERSITY OMSK STATE TECHNICAL UNIVERSITY RUSSIAN STATE UNIVERSITY FOR THE HUMANITIES TECHNICAL UNIVERSITY OF LUBLIN UNIVERSITY OF BIALYSTOK UNIVERSITY OF GRAIOVA AZERBAIJAN STATE UNIVERSITY OF ECONOMICS BELARUSIAN STATE TECHNOLOGICAL UNIVERSITY CANKAYA ÜNIVERSITESI IZMIR EKONOMI UNIVERSITESI KAZAKH ABLAI KHAN UNIVERSITY OF INTERNATIONAL RELATIONS AND WORLD LANGUAGES SAINT-PETERSBURG STATE INSTITUTE OF TECHNOLOGY	RU PL RO TR AZ TR LV RU RU PL RO AZ BY TR KZ	14.34 - 22.76 - 18.41 - - 22.97 15.77 20.67 - 20.96 14.75 - - 22.34	- 16.81 15.33 - 9.84 - - 32.49 28.92 -	29.79 14.71 13.27 14.51 - 31.05 98.11 15.73 - 26.07 - 14.20 12.76	18.20 20.62 34.35 38.62 - 17.22 47.13 - - 39.05 24.12 38.19 - 59.42	8.46 22.98 25.95 - 60.46 14.74 100.00 - - - 35.79 41.54 - - 99.79	18.79 10.88 - 23.14 68.02 6.94 - 7.05	3.50 77.84 100.00 35.98 91.40 9.42 93.18 - 66.59	32.76 27.31 - - 67.10 - - 59.35 73.32 13.85 32.21	30.67 27.87 65.37 14.23 16.74 13.02 - 26.38 15.61 - 23.65 21.35 16.35 - 24.23	21.45 21.73 14.47 28.69 28.35 - 14.46 - 53.46 16.79 18.35 28.18 19.92 28.20 - 16.59 19.56 24.63	18.7 - 19.82 18.7 - 19.82 18.7 - 19.82 18.7 - 19.65 18.17 - 18.65 18.17 - 18.65
201-210 162 201-210 221-23 201-210 176 211-220 201-21 211-220 197= 211-220 174= 211-220 201-21 211-220 221-23 211-220 155= 211-220 190= 221-230 251-30 221-230 221-23 221-230 211-22 221-230 241-25 221-230 241-25 221-230 211-22 221-230 211-22 221-230 211-22 221-230 211-22 221-230 211-22 221-230 211-22 221-230 211-22 221-230 211-22 221-230 211-22 221-230 211-22 221-230 201-21 221-230 201-21 221-230 201-21 221-230 201-21 221-230 201-21 <	UNIVERSITY OF OPOLE UNIVERSITY OF RZESZÓW UNIVERSITY OF SIBIU BAHCESEHIR UNIVERSITY BAKU STATE UNIVERSITY GALATASARAY ÜNIVERSITESI LATVIA UNIVERSITY OF LIFE SCIENCES AND TECHNOLOGIES OGAREV MORDOVIA STATE UNIVERSITY OMSK STATE TECHNICAL UNIVERSITY RUSSIAN STATE UNIVERSITY FOR THE HUMANITIES TECHNICAL UNIVERSITY OF LUBLIN UNIVERSITY OF BIALYSTOK UNIVERSITY OF GRAIOVA AZERBAIJAN STATE UNIVERSITY OF ECONOMICS BELARUSIAN STATE TECHNOLOGICAL UNIVERSITY CANKAYA ÜNIVERSITESI IZMIR EKONOMI UNIVERSITESI KAZAKH ABLAI KHAN UNIVERSITY OF INTERNATIONAL RELATIONS AND WORLD LANGUAGES SAINT-PETERSBURG STATE INSTITUTE OF TECHNOLOGY	PL PL RO AZ BY TR KZ	14.34 - 22.76 - 18.41 - - 22.97 15.77 20.67 - 20.96 14.75 - - 22.34	- 16.81 15.33 - 9.84 - - 32.49 28.92 -	29.79 14.71 13.27 14.51 - 31.05 98.11 15.73 - 26.07 - 14.20 12.76	20.62 34.35 38.62 - 17.22 47.13 - - 39.05 24.12 38.19 - - 59.42	22.98 25.95 - 60.46 14.74 100.00 - - - 35.79 41.54 - - 99.79	10.88 - 23.14 68.02 6.94 - 7.05	77.84 100.00 35.98 91.40 9.42 93.18 - 66.59	27.31 - 67.10 - - 59.35 73.32 13.85 32.21	27.87 65.37 14.23 16.74 13.02 - 26.38 15.61 - 23.65 21.35 16.35 - 24.23	21.73 14.47 28.69 28.35 - 14.46 - 53.46 16.79 18.35 28.18 19.92 28.20 - 16.59 19.56 24.63	18.7 - 19.82 18.7 - 19.82 18.7 - 19.65 18.17 - 18.65 18.17 - 18.65 18.16.66 - 18.08 16.86 - 18.08 16.86 - 18.08
201-210 221-23 201-210 176 211-220 201-21 211-220 197= 211-220 174= 211-220 201-21 211-220 221-23 211-220 195= 211-220 190= 221-230 251-30 221-230 221-23 221-230 211-22 221-230 241-25 221-230 241-25 221-230 211-22 221-230 211-22 221-230 211-22 221-230 211-22 221-230 211-22 221-230 201-21 221-230 201-21 221-230 201-21 221-230 201-21 221-230 201-21 221-230 201-21 221-230 201-21 221-230 201-21 221-230 201-21 221-230 201-21 221-230 201-21	UNIVERSITY OF RZESZÓW UNIVERSITY OF SIBIU BAHCESEHIR UNIVERSITY BAKU STATE UNIVERSITY GALATASARAY ÜNIVERSITESI LATVIA UNIVERSITY OF LIFE SCIENCES AND TECHNOLOGIES OGAREV MORDOVIA STATE UNIVERSITY OMSK STATE TECHNICAL UNIVERSITY RUSSIAN STATE UNIVERSITY FOR THE HUMANITIES TECHNICAL UNIVERSITY OF LUBLIN UNIVERSITY OF BIALYSTOK UNIVERSITY OF CRAIOVA AZERBAIJAN STATE UNIVERSITY OF ECONOMICS BELARUSIAN STATE TECHNOLOGICAL UNIVERSITY CANKAYA ÜNIVERSITESI IZMIR EKONOMI UNIVERSITESI KAZAKH ABLAI KHAN UNIVERSITY OF INTERNATIONAL RELATIONS AND WORLD LANGUAGES SAINT-PETERSBURG STATE INSTITUTE OF TECHNOLOGY	PL RO TR AZ TR LV RU RU PL PC RO AZ BY TR TR KZ	14.34 - 22.76 - 18.41 - - 22.97 15.77 20.67 - 20.96 14.75 - - 22.34	- 16.81 15.33 - 9.84 - - 32.49 28.92 -	14.71 - 13.27 14.51 - 31.05 98.11 15.73 - 26.07 - 14.20 12.76 -	20.62 34.35 38.62 - 17.22 47.13 - - 39.05 24.12 38.19 - - 59.42	25.95 - 60.46 14.74 100.00 - - - 35.79 41.54 - 99.79	- 23.14 68.02 6.94 - 7.05	100.00 35.98 91.40 9.42 93.18 - 66.59	59.35 73.32 13.85 32.21	65.37 14.23 16.74 13.02 - 26.38 15.61 - 23.65 21.35 16.35 - 24.23	14.47 28.69 28.35 - 14.46 - 53.46 16.79 18.35 28.18 19.92 28.20 - 16.59 19.56 24.63	18.7 - 19.82 18.7 - 19.82 18.17 - 18.65 18.17 - 18.65 16.66 - 18.08 16.86 - 18.08 16.86 - 18.08
201-210 176 211-220 201-21 211-220 197= 211-220 201-21 211-220 201-21 211-220 221-23 211-220 155= 211-220 195= 211-220 190= 221-230 251-30 221-230 221-23 221-230 241-25 221-230 241-25 221-230 211-22 221-230 211-22 221-230 211-22 221-230 211-22 221-230 211-22 221-230 211-22 221-230 201-21 221-230 201-21 221-230 201-21 221-230 201-21	UNIVERSITY OF SIBIU BAHCESEHIR UNIVERSITY BAKU STATE UNIVERSITY GALATASARAY ÜNIVERSITESI LATVIA UNIVERSITY OF LIFE SCIENCES AND TECHNOLOGIES OGAREV MORDOVIA STATE UNIVERSITY OMSK STATE TECHNICAL UNIVERSITY RUSSIAN STATE UNIVERSITY FOR THE HUMANITIES TECHNICAL UNIVERSITY OF LUBLIN UNIVERSITY OF BIALYSTOK UNIVERSITY OF CRAIOVA AZERBAIJAN STATE UNIVERSITY OF ECONOMICS BELARUSIAN STATE TECHNOLOGICAL UNIVERSITY CANKAYA ÜNIVERSITESI IZMIR EKONOMI UNIVERSITESI KAZAKH ABLAI KHAN UNIVERSITY OF INTERNATIONAL RELATIONS AND WORLD LANGUAGES SAINT-PETERSBURG STATE INSTITUTE OF TECHNOLOGY	RO TR AZ TR LV RU RU PL RO AZ BY TR TR KZ	14.34 - 22.76 - 18.41 - - 22.97 15.77 20.67 - 20.96 14.75 - - 22.34	- 16.81 15.33 - 9.84 - - 32.49 28.92 -	13.27 14.51 - 31.05 98.11 15.73 - 26.07 - 14.20 12.76	34.35 38.62 - 17.22 47.13 - - 39.05 24.12 38.19 - - 59.42	-00.46 14.74 100.00 - - - - 35.79 41.54 - - 99.79	23.14 68.02 6.94 - 7.05	93.18 - 66.59 100.00 7.54	59.35 73.32 13.85 32.21	14.23 16.74 13.02 - 26.38 15.61 - - 23.65 21.35 16.35 - - 24.23	28.69 28.35 - 14.46 - 53.46 16.79 18.35 28.18 19.92 28.20 - 16.59 19.56 24.63	18.7 - 19.82 18.17 - 18.65 18.17 - 18.65 16.86 - 18.08 16.86 - 18.08 16.86 - 18.08
211-220 211-220 201-21 211-220 197= 211-220 201-21 211-220 221-23 211-220 221-23 211-220 195= 211-220 190= 221-230 251-30 221-230 221-23 221-230 241-25 221-230 241-25 221-230 241-25 221-230 241-25 221-230 211-22 221-230 211-22 221-230 201-21 221-230 201-21 221-230 221-23 231-240 201-21	BAHCESEHIR UNIVERSITY BAKU STATE UNIVERSITY GALATASARAY ÜNIVERSITESI LATVIA UNIVERSITY OF LIFE SCIENCES AND TECHNOLOGIES OGAREV MORDOVIA STATE UNIVERSITY OMSK STATE TECHNICAL UNIVERSITY RUSSIAN STATE UNIVERSITY FOR THE HUMANITIES TECHNICAL UNIVERSITY OF LUBLIN UNIVERSITY OF BIALYSTOK UNIVERSITY OF CRAIOVA AZERBAIJAN STATE UNIVERSITY OF ECONOMICS BELARUSIAN STATE TECHNOLOGICAL UNIVERSITY CANKAYA ÜNIVERSITESI IZMIR EKONOMI UNIVERSITESI KAZAKH ABLAI KHAN UNIVERSITY OF INTERNATIONAL RELATIONS AND WORLD LANGUAGES SAINT-PETERSBURG STATE INSTITUTE OF TECHNOLOGY	TR AZ TR LV RU RU RU PL RO AZ BY TR TR KZ	22.76 - 18.41 - - 22.97 15.77 20.67 - 20.96 14.75 - -	- 16.81 15.33 - 9.84 - - 32.49 28.92 -	13.27 14.51 - 31.05 98.11 15.73 - 26.07 - 14.20 12.76	38.62 - 17.22 47.13 - - 39.05 24.12 38.19 - - 59.42	60.46 14.74 100.00 - - - 35.79 41.54 - - 99.79	23.14 68.02 6.94 - 7.05	93.18 - 66.59 100.00 7.54	59.35 73.32 13.85 32.21	16.74 13.02 - 26.38 15.61 - - 23.65 21.35 16.35 - - 24.23	28.35 - 14.46 - 53.46 16.79 18.35 28.18 19.92 28.20 - 16.59 19.56 24.63	18.17 - 18.65 18.17 - 18.65 16.86 - 18.08 16.86 - 18.08 16.86 - 18.08
211-220 201-21 211-220 197= 211-220 201-21 211-220 221-23 211-220 221-23 211-220 195= 211-220 190= 221-230 251-30 221-230 221-23 221-230 211-22 221-230 241-25 221-230 241-25 221-230 241-25 221-230 211-22 221-230 211-22 221-230 201-21 221-230 201-21 221-230 201-21 221-230 201-21 221-230 201-21 221-230 201-21 221-230 201-21 221-230 201-21 221-230 201-21 221-230 201-21 221-230 201-21 221-230 201-21 221-230 201-21 221-230 201-21 221-230 201-21	BAKU STATE UNIVERSITY GALATASARAY ÜNIVERSITESI LATVIA UNIVERSITY OF LIFE SCIENCES AND TECHNOLOGIES OGAREV MORDOVIA STATE UNIVERSITY OMSK STATE TECHNICAL UNIVERSITY RUSSIAN STATE UNIVERSITY FOR THE HUMANITIES TECHNICAL UNIVERSITY OF LUBLIN UNIVERSITY OF BIALYSTOK UNIVERSITY OF CRAIOVA AZERBAIJAN STATE UNIVERSITY OF ECONOMICS BELARUSIAN STATE TECHNOLOGICAL UNIVERSITY CANKAYA ÜNIVERSITESI IZMIR EKONOMI UNIVERSITESI KAZAKH ABLAI KHAN UNIVERSITY OF INTERNATIONAL RELATIONS AND WORLD LANGUAGES SAINT-PETERSBURG STATE INSTITUTE OF TECHNOLOGY	AZ TR LV RU RU PL RO AZ BY TR TR KZ	22.76 - 18.41 - - 22.97 15.77 20.67 - 20.96 14.75 - - 22.34	- 16.81 15.33 - 9.84 - - 32.49 28.92 -	14.51 - 31.05 98.11 15.73 - 26.07 - 14.20 12.76	- 17.22 47.13 - - 39.05 24.12 38.19 - - 59.42	14.74 100.00 - - - - 35.79 41.54 - - 99.79	68.02 6.94 - 7.05 - 19.23	91.40 9.42 93.18 - 66.59 100.00 7.54	59.35 73.32 13.85 32.21	13.02 - 26.38 15.61 - - 23.65 21.35 16.35 - - 24.23	14.46 - 53.46 16.79 18.35 28.18 19.92 28.20 - 16.59 19.56 24.63	18.17 - 18.65 18.17 - 18.65 16.86 - 18.08 16.86 - 18.08 16.86 - 18.08
211-220 197= 211-220 174= 211-220 201-21 211-220 221-23 211-220 155= 211-220 195= 211-220 190= 221-230 251-30 221-230 221-23 221-230 211-22 221-230 241-25 221-230 241-25 221-230 211-22 221-230 211-22 221-230 201-21 221-230 201-21 221-230 201-21 221-230 201-21 221-230 201-21 221-230 201-21 221-230 201-21 221-230 201-21 221-230 201-21 221-230 201-21 221-230 201-21 221-230 201-21 221-230 201-21	GALATASARAY ÜNIVERSITESI LATVIA UNIVERSITY OF LIFE SCIENCES AND TECHNOLOGIES OGAREV MORDOVIA STATE UNIVERSITY OMSK STATE TECHNICAL UNIVERSITY RUSSIAN STATE UNIVERSITY FOR THE HUMANITIES TECHNICAL UNIVERSITY OF LUBLIN UNIVERSITY OF BIALYSTOK UNIVERSITY OF CRAIOVA AZERBAIJAN STATE UNIVERSITY OF ECONOMICS BELARUSIAN STATE TECHNOLOGICAL UNIVERSITY CANKAYA ÜNIVERSITESI IZMIR EKONOMI UNIVERSITESI KAZAKH ABLAI KHAN UNIVERSITY OF INTERNATIONAL RELATIONS AND WORLD LANGUAGES SAINT-PETERSBURG STATE INSTITUTE OF TECHNOLOGY	TR LV RU RU PL RO AZ BY TR TR KZ	18.41 - 22.97 15.77 20.67 - 20.96 14.75 - - 22.34	15.33 - 9.84 - - 32.49 28.92 -	14.51 - 31.05 98.11 15.73 - 26.07 - 14.20 12.76	47.13 - - 39.05 24.12 38.19 - - 59.42	100.00 - - - 35.79 41.54 - 99.79	6.94 - 7.05 - 19.23	93.18 - 66.59	73.32 13.85 32.21	26.38 15.61 - - 23.65 21.35 16.35 - - 24.23	14.46 - 53.46 16.79 18.35 28.18 19.92 28.20 - 16.59 19.56 24.63	18.17 - 18.65 18.17 - 18.65 16.86 - 18.08 16.86 - 18.08 16.86 - 18.08
211-220 201-21 211-220 221-23 211-220 155= 211-220 195= 211-220 190= 221-230 251-30 221-230 221-23 221-230 241-25 221-230 241-25 221-230 241-25 221-230 241-25 221-230 211-22 221-230 211-22 221-230 211-22 221-230 211-22 221-230 211-22 221-230 201-21 221-230 201-21 221-230 201-21 221-230 201-21	OGIES OGAREV MORDOVIA STATE UNIVERSITY OMSK STATE TECHNICAL UNIVERSITY RUSSIAN STATE UNIVERSITY FOR THE HUMANITIES TECHNICAL UNIVERSITY OF LUBLIN UNIVERSITY OF BIALYSTOK UNIVERSITY OF CRAIOVA AZERBAIJAN STATE UNIVERSITY OF ECONOMICS BELARUSIAN STATE TECHNOLOGICAL UNIVERSITY CANKAYA ÜNIVERSITESI IZMIR EKONOMI UNIVERSITESI KAZAKH ABLAI KHAN UNIVERSITY OF INTERNATIONAL RELATIONS AND WORLD LANGUAGES SAINT-PETERSBURG STATE INSTITUTE OF TECHNOLOGY	RU RU RU PL RO AZ BY TR TR KZ	22.97 15.77 20.67 - 20.96 14.75 - -	9.84 - - - 32.49 28.92 -	98.11 15.73 - 26.07 - 14.20 12.76 -	39.05 24.12 38.19 - - 59.42	41.54 - - 99.79	- 7.05 - 19.23	- 66.59 100.00 7.54	73.32 13.85 32.21	15.61 - - 23.65 21.35 16.35 - - 24.23	53.46 16.79 18.35 28.18 19.92 28.20 - 16.59 19.56 24.63	18.17 - 18.65 18.17 - 18.65 18.17 - 18.65 18.17 - 18.65 18.17 - 18.65 18.17 - 18.65 16.86 - 18.08 16.86 - 18.08 16.86 - 18.08
211-220 201-21 211-220 221-23 211-220 155= 211-220 195= 211-220 190= 221-230 251-30 221-230 221-23 221-230 241-25 221-230 241-25 221-230 241-25 221-230 241-25 221-230 211-22 221-230 211-22 221-230 211-22 221-230 211-22 221-230 211-22 221-230 201-21 221-230 201-21 221-230 201-21 221-230 201-21	OGAREV MORDOVIA STATE UNIVERSITY OMSK STATE TECHNICAL UNIVERSITY RUSSIAN STATE UNIVERSITY FOR THE HUMANITIES TECHNICAL UNIVERSITY OF LUBLIN UNIVERSITY OF BIALYSTOK UNIVERSITY OF CRAIOVA AZERBAIJAN STATE UNIVERSITY OF ECONOMICS BELARUSIAN STATE TECHNOLOGICAL UNIVERSITY CANKAYA ÜNIVERSITESI IZMIR EKONOMI UNIVERSITESI KAZAKH ABLAI KHAN UNIVERSITY OF INTERNATIONAL RELATIONS AND WORLD LANGUAGES SAINT-PETERSBURG STATE INSTITUTE OF TECHNOLOGY	RU RU RU PL RO AZ BY TR TR KZ	22.97 15.77 20.67 - 20.96 14.75 - -	9.84 - - - 32.49 28.92 -	98.11 15.73 - 26.07 - 14.20 12.76 -	39.05 24.12 38.19 - - 59.42	41.54 - - 99.79	- 7.05 - 19.23	- 66.59 100.00 7.54	73.32 13.85 32.21	15.61 - - 23.65 21.35 16.35 - - 24.23	53.46 16.79 18.35 28.18 19.92 28.20 - 16.59 19.56 24.63	18.17 - 18.65 18.17 - 18.65 18.17 - 18.65 18.17 - 18.65 18.17 - 18.65 18.17 - 18.65 16.86 - 18.08 16.86 - 18.08 16.86 - 18.08
211-220 221-23 211-220 155= 211-220 195= 211-220 190= 221-230 251-30 221-230 221-23 221-230 211-22 221-230 241-25 221-230 241-25 221-230 241-25 221-230 241-25 221-230 211-22 221-230 211-22 221-230 201-21 221-230 221-23 231-240 201-21	OMSK STATE TECHNICAL UNIVERSITY RUSSIAN STATE UNIVERSITY FOR THE HUMANITIES TECHNICAL UNIVERSITY OF LUBLIN UNIVERSITY OF BIALYSTOK UNIVERSITY OF CRAIOVA AZERBAIJAN STATE UNIVERSITY OF ECONOMICS BELARUSIAN STATE TECHNOLOGICAL UNIVERSITY CANKAYA ÜNIVERSITESI IZMIR EKONOMI UNIVERSITESI KAZAKH ABLAI KHAN UNIVERSITY OF INTERNATIONAL RELATIONS AND WORLD LANGUAGES SAINT-PETERSBURG STATE INSTITUTE OF TECHNOLOGY	RU RU PL RO AZ BY TR TR KZ	15.77 20.67 - 20.96 14.75 - - 22.34	- - 32.49 28.92 -	98.11 15.73 - 26.07 - 14.20 12.76 -	24.12 38.19 - - 59.42	41.54 - - 99.79	- 7.05 - 19.23	- 66.59 100.00 7.54	73.32 13.85 32.21	23.65 21.35 16.35 - - 24.23	16.79 18.35 28.18 19.92 28.20 - 16.59 19.56 24.63	18.17 - 18.65 18.17 - 18.65 18.17 - 18.65 18.17 - 18.65 18.17 - 18.65 16.86 - 18.08 16.86 - 18.08 16.86 - 18.08
211-220 221-23 211-220 155= 211-220 190= 211-220 251-30 221-230 251-30 221-230 221-23 221-230 211-22 221-230 241-25 221-230 241-25 221-230 211-22 221-230 211-22 221-230 201-21 221-230 201-21 221-230 221-23 231-240 201-21	RUSSIAN STATE UNIVERSITY FOR THE HUMANITIES TECHNICAL UNIVERSITY OF LUBLIN UNIVERSITY OF BIALYSTOK UNIVERSITY OF CRAIOVA AZERBAIJAN STATE UNIVERSITY OF ECONOMICS BELARUSIAN STATE TECHNOLOGICAL UNIVERSITY CANKAYA ÜNIVERSITESI IZMIR EKONOMI UNIVERSITESI KAZAKH ABLAI KHAN UNIVERSITY OF INTERNATIONAL RELATIONS AND WORLD LANGUAGES SAINT-PETERSBURG STATE INSTITUTE OF TECHNOLOGY	RU PL RO AZ BY TR TR KZ	15.77 20.67 - 20.96 14.75 - - 22.34	- - 32.49 28.92 -	15.73 - 26.07 - 14.20 12.76 -	24.12 38.19 - - 59.42	41.54 - - 99.79	- 19.23	100.00 7.54	13.85 32.21	23.65 21.35 16.35 - - 24.23	18.35 28.18 19.92 28.20 - 16.59 19.56 24.63	18.17 - 18.65 18.17 - 18.65 18.17 - 18.65 18.17 - 18.65 16.86 - 18.08 16.86 - 18.08 16.86 - 18.08
211-220 155= 211-220 195= 211-220 190= 221-230 251-30 221-230 221-23 221-230 211-22 221-230 241-25 221-230 241-25 221-230 241-25 221-230 211-22 221-230 201-21 221-230 201-21 221-230 221-23 231-240 201-21	TECHNICAL UNIVERSITY OF LUBLIN UNIVERSITY OF BIALYSTOK UNIVERSITY OF CRAIOVA AZERBAIJAN STATE UNIVERSITY OF ECONOMICS BELARUSIAN STATE TECHNOLOGICAL UNIVERSITY CANKAYA ÜNIVERSITESI IZMIR EKONOMI UNIVERSITESI KAZAKH ABLAI KHAN UNIVERSITY OF INTERNATIONAL RELATIONS AND WORLD LANGUAGES SAINT-PETERSBURG STATE INSTITUTE OF TECHNOLOGY	PL PL RO AZ BY TR TR	15.77 20.67 - 20.96 14.75 - - 22.34	- - 32.49 28.92 -	- 26.07 - 14.20 12.76 -	24.12 38.19 - - 59.42	41.54 - - 99.79	- 19.23	100.00 7.54	32.21	23.65 21.35 16.35 - - 24.23	28.18 19.92 28.20 - 16.59 19.56 24.63	18.17 - 18.65 18.17 - 18.65 18.17 - 18.65 16.86 - 18.08 16.86 - 18.08 16.86 - 18.08
211-220 195= 211-220 190= 221-230 251-30 221-230 221-23 221-230 211-22 221-230 241-25 221-230 241-25 221-230 241-25 221-230 211-22 221-230 201-21 221-230 201-21 221-230 221-23 231-240 201-21	UNIVERSITY OF BIALYSTOK UNIVERSITY OF CRAIOVA AZERBAIJAN STATE UNIVERSITY OF ECONOMICS BELARUSIAN STATE TECHNOLOGICAL UNIVERSITY CANKAYA ÜNIVERSITESI IZMIR EKONOMI UNIVERSITESI KAZAKH ABLAI KHAN UNIVERSITY OF INTERNATIONAL RELATIONS AND WORLD LANGUAGES SAINT-PETERSBURG STATE INSTITUTE OF TECHNOLOGY	PL RO AZ BY TR TR	20.67 - 20.96 14.75 - - 22.34	28.92	- 14.20 12.76 -	24.12 38.19 - - 59.42	41.54 - - 99.79	15.23	7.54		21.35 16.35 - - 24.23	19.92 28.20 - 16.59 19.56 24.63	18.17 - 18.65 18.17 - 18.65 16.86 - 18.08 16.86 - 18.08 16.86 - 18.08
221-230 251-30 221-230 221-23 221-230 241-25 221-230 241-25 221-230 241-25 221-230 211-22 221-230 211-22 221-230 201-21 221-230 221-23 231-240 201-21	AZERBAIJAN STATE UNIVERSITY OF ECONOMICS BELARUSIAN STATE TECHNOLOGICAL UNIVERSITY CANKAYA ÜNIVERSITESI IZMIR EKONOMI UNIVERSITESI KAZAKH ABLAI KHAN UNIVERSITY OF INTERNATIONAL RELATIONS AND WORLD LANGUAGES SAINT-PETERSBURG STATE INSTITUTE OF TECHNOLOGY	AZ BY TR TR KZ	20.96 14.75 - - 22.34	28.92	12.76	- - 59.42		15.23	7.54	- - - -	- - 24.23	16.59 19.56 24.63	16.86 - 18.08 16.86 - 18.08 16.86 - 18.08 16.86 - 18.08
221-230 221-23 221-230 241-25 221-230 241-25 221-230 241-25 221-230 241-25 221-230 211-22 221-230 201-21 221-230 221-23 221-230 221-23 231-240 201-21	BELARUSIAN STATE TECHNOLOGICAL UNIVERSITY CANKAYA ÜNIVERSITESI IZMIR EKONOMI UNIVERSITESI KAZAKH ABLAI KHAN UNIVERSITY OF INTERNATIONAL RELATIONS AND WORLD LANGUAGES SAINT-PETERSBURG STATE INSTITUTE OF TECHNOLOGY	BY TR TR KZ	14.75 - - 22.34	28.92	12.76			15.23		-		16.59 19.56 24.63	16.86 - 18.08 16.86 - 18.08 16.86 - 18.08
221-230 221-23 221-230 211-22 221-230 241-25 221-230 241-25 221-230 241-25 221-230 211-22 221-230 201-21 221-230 221-23 221-230 221-23 231-240 201-21	CANKAYA ÜNIVERSITESI IZMIR EKONOMI UNIVERSITESI KAZAKH ABLAI KHAN UNIVERSITY OF INTERNATIONAL RELATIONS AND WORLD LANGUAGES SAINT-PETERSBURG STATE INSTITUTE OF TECHNOLOGY	TR TR KZ	22.34	-	-				53.38	-		19.56 24.63	16.86 - 18.08 16.86 - 18.08
221-230 211-22 221-230 241-25 221-230 241-25 221-230 241-25 221-230 211-22 221-230 201-21 221-230 221-23 231-240 201-21	IZMIR EKONOMI UNIVERSITESI KAZAKH ABLAI KHAN UNIVERSITY OF INTERNATIONAL RELATIONS AND WORLD LANGUAGES SAINT-PETERSBURG STATE INSTITUTE OF TECHNOLOGY	TR KZ		- - 24.98	-				-	-		24.63	16.86 - 18.08
221-230 241-25 221-230 201-21 221-230 241-25 221-230 211-22 221-230 201-21 221-230 221-23 231-240 201-21	KAZAKH ABLAI KHAN UNIVERSITY OF INTERNATIONAL RELATIONS AND WORLD LANGUAGES SAINT-PETERSBURG STATE INSTITUTE OF TECHNOLOGY	KZ		24.98	34.01	17.75	84.53	90.25	_	-	27.01		
221-230 201-21 221-230 241-25 221-230 211-22 221-230 201-21 221-230 221-23 231-240 201-21	RELATIONS AND WORLD LANGUAGES SAINT-PETERSBURG STATE INSTITUTE OF TECHNOLOGY			24.98	34.01							_	16.86 - 18.08
221-230 241-25 221-230 211-22 221-230 201-21 221-230 221-23 231-240 201-21	SAINT-PETERSBURG STATE INSTITUTE OF TECHNOLOGY	RU	-			-		24.83	-	11.13		-	
221-230 221-230 211-22 221-230 201-21 221-230 221-23 231-240 201-21	ST.PETERSBURG STATE UNIVERSITY OF ECONOMICS			-	83.10	14.13	-		-	-	-	-	16.86 - 18.08
221-230 211-22 221-230 201-21 221-230 221-23 231-240 201-21		RU	16.03	16.00	-	-	21.12	-	82.21	31.52		-	16.86 - 18.08
221-230 201-21 221-230 221-23 231-240 201-21	TAJIK NATIONAL UNIVERSITY	TJ	-		97.22	-		-	4.27	99.26		-	16.86 - 18.08
221-230 221-23 231-240 201-21		RO	13.75	-	-	18.36	15.49	-	100.00	-	21.25	16.89	16.86 - 18.08
231-240 201-21		HU	-	-	-	31.87	66.33	13.25	22.46	11.19	33.21	-	16.86 - 18.08
		BG	-	-	68.61	- 41 24	00.00	81.15	-	99.56	- 20.22	-	16.86 - 18.08
	FIRAT ÜNIVERSITESI IVAN FRANKO NATIONAL UNIVERSITY OF LVIV	TR		-	36.61	41.34 11.36	86.88	-	90.12	-	30.23 44.91	25.38 14.31	16.19 - 16.84 16.19 - 16.84
231-240 201-21		HR	_		-	24.86	37.49		50.12		46.76	19.81	16.19 - 16.84
	MOSCOW TECHNICAL UNIVERSITY OF COMMUNICA-	RU			89.22		-	_	40.17	24.22		-	16.19 - 16.84
	TIONS AND INFORMATICS (MTUCI)		-	-		-							
231-240 199=	ÓBUDA UNIVERSITY	HU	-	12.52	-	60.45	16.01	12.44	-	13.02	15.62	21.91	16.19 - 16.84
231-240 251-30	SIMON KUZNETS KHARKIV NATIONAL LINIVERSITY OF	RU	-	-	61.87	-	47.71			68.55		43.11	16.19 - 16.84
231-240 251-30	SIMON KUZNETS KHARKIV NATIONAL UNIVERSITY OF ECONOMICS	UA	-	23.65	22.13	-	-	-	83.81	41.75		-	16.19 - 16.84
231-240 211-22	TOMSK STATE UNIVERSITY OF CONTROL SYSTEMS AND	RU	_	14.53	11.69	32.38	8.61	35.26	3.89	70.03	-	20.86	16.19 - 16.84
	RADIOELECTRONICS	RU				12.33			100.00			28.25	
231-240 251-30 241-250 241-25		TR		-	17.70	12.33	90.56	7.81 14.10	-	18.64 19.08	11.71 36.20	28.25	16.19 - 16.84 15.22 - 16.11
241-250 241-25 241-25		UA	-	-	92.56	-	-	1-1.10	-	13.00	-	15.01	15.22 - 16.11
241-250 231-24		PL	-	-	96.46	10.89	19.67				-	-	15.22 - 16.11
241-250 251-30		KZ	14.16	28.63	-	-	-	86.28	2.62	-		-	15.22 - 16.11
241-250 221-23	IRKUTSK STATE UNIVERSITY	RU	12.89	-	25.20	-	12.76	5.85	52.55	12.51	13.77	-	15.22 - 16.11
241-250 221-23	KHAZAR UNIVERSITY	AZ	-	-	45.13	-		98.61	33.38	55.48	-	-	15.22 - 16.11
241-250 221-23		RU	-	-	72.99			28.43	-	31.96		-	15.22 - 16.11
241-250 211-22		I RU	14.57	9.60	-	45.98	-	15.53	-	44.99	-	-	15.22 - 16.11
241-250 231-24	NORTHERN (ARCTIC) FEDERAL UNIVERSITY NAMED AFTER M.V. LOMONOSOV RUSSIAN STATE AGRARIAN UNIVERSITY - MOSCOW AG-	RU	-	-	28.53	10.18	-	27.92	95.05	21.53	-	40.07	15.22 - 16.11
241-250 251-30		RU	15.35	22.69	-	-	-	-	47.00	12.72	-	-	15.22 - 16.11

	2021	2020	Institution Name	Country/ Territory	Academic Reputation	Employer Reputation	Faculty Student	Papers per Faculty	Citations per Paper	International Faculty	Staff with PhD	International Students	International Research Network	Web Impact	Overall
251	-300	251-300	ABANT IZZET BAYSAL ÜNIVERSITESI	TR	-	-	-	13.81	64.67	4.66	-	-	39.23	28.84	11.66 - 15.21
251	-300	241-250	AMERICAN UNIVERSITY OF ARMENIA	AM	12.90	9.89	20.82	12.59	46.96			12.30	-	-	11.66 - 15.21
251	-300		ARMENIAN STATE UNIVERSITY OF ECONOMICS	AM	-	-	97.74	-		-	-	-		-	11.66 - 15.21
251	-300	241-250	BASKENT UNIVERSITY	TR	-	-	31.67	18.55	37.39	17.96	-	-	9.89	34.38	11.66 - 15.21
	-300	231-240	CANAKKALE ONSEKIZ MART ÜNIVERSITESI	TR	-	-	-	24.48	63.97	11.56	-	-	37.91	36.96	11.66 - 15.21
	-300	231-240	DAUGAVPILS UNIVERSITY	LV	15.07	-	40.40	16.48	8.38	26.67	15.84	- 44 42	- 0.74	- 12.25	11.66 - 15.21
	-300 -300	251-300 241-250	DON STATE TECHNICAL UNIVERSITY DONETSK NATIONAL UNIVERSITY	RU UA	13.19	11.04	61.19	-	-	-	18.57	41.43	9.74	12.25	11.66 - 15.21
	-300	301-350	DOSTOEVSKY OMSK STATE UNIVERSITY	RU	13.19		72.90					17.44		-	11.66 - 15.21 11.66 - 15.21
	-300	251-300	GAZIOSMANPASA ÜNIVERSITESI	TR	_		-	22.27	79.75	6.51		-	12.60	22.90	11.66 - 15.21
	-300	301-350	GEORGIAN TECHNICAL UNIVERSITY	GE	21.30	17.25	-	_	_			-	_	-	11.66 - 15.21
251	-300		GOCE DELCHEV UNIVERSITY	MK	-		-	12.55	28.27	99.97	100.00	9.94	20.25	17.29	11.66 - 15.21
251	-300	221-230	HARRAN ÜNIVERSITESI	TR	-	-	-	16.30	46.92		17.73	78.98	11.00	40.47	11.66 - 15.21
251	-300	251-300	ISTANBUL AYDIN UNIVERSITY	TR	-	10.21	-	-	40.65	38.65	-	86.26	-	18.42	11.66 - 15.21
251	-300		ISTANBUL GELISIM UNIVERSITY	TR	-		-	-	66.41	54.94	65.70	26.06	-	11.52	11.66 - 15.21
251	-300	251-300	JAN EVANGELISTA PURKYNĚ UNIVERSITY	CZ	-	-	-	41.35	49.86				29.08	15.13	11.66 - 15.21
251	-300	241-250	KHARKIV NATIONAL UNIVERSITY OF RADIO ELECTRON- ICS	UA	-	9.60	24.74	21.10	-	-	56.75	30.09	15.24	19.95	11.66 - 15.21
251	-300	301-350	MOLDOVA TECHNICAL UNIVERSITY	MD	-	-	19.94	-	88.06		-	-			11.66 - 15.21
251	-300	251-300	MOSCOW PEDAGOGICAL STATE UNIVERSITY	RU	15.17	-	-	-	11.92	-	29.75	41.72	10.11	-	11.66 - 15.21
251	-300	231-240	MOSCOW TECHNOLOGICAL UNIVERSITY	RU	-	-	11.69	17.70	-	-	21.27	10.09	22.47	12.22	11.66 - 15.21
251	-300	251-300	NARXOZ UNIVERSITY	KZ	16.25	29.59	-	-	-	21.71	-	-		-	11.66 - 15.21
251	-300	241-250	NATIONAL AVIATION UNIVERSITY	UA	-	16.99	49.33	-	-	7.45	2.60	11.78	-	31.72	11.66 - 15.21
	-300	251-300	NORTH-CAUCASUS FEDERAL UNIVERSITY	RU	-	-	27.82	-	-	13.35	69.22	20.09	-	-	11.66 - 15.21
	-300	231-240	NORTH-EASTERN FEDERAL UNIVERSITY IN YAKUTSK	RU	-	-	26.11	10.42	7.98	22.02	26.98	10.52	41.26	29.67	11.66 - 15.21
251	-300	251-300	NOSOV MAGNITOGORSK STATE TECHNICAL UNIVERSITY PAVLODAR STATE UNIVERSITY NAMED AFTER TO-	RU	-	-	15.34	13.79	-	-	90.06	14.93	8.34	17.47	11.66 - 15.21
251	-300	251-300	RAIGHYROV	KZ	18.86	15.93	22.12	-	-	22.40	-	-	-	-	11.66 - 15.21
251	-300	231-240	PENZA STATE UNIVERSITY	RU	-	-	14.02	-	-	-	99.94	49.40	17.14	16.85	11.66 - 15.21
251	-300	241-250	PETROZAVODSK STATE UNIVERSITY	RU	-	-	29.49	-	-	25.66	47.27	17.39	11.38	24.11	11.66 - 15.21
251	-300	251-300	S.SEIFULLIN KAZAKH AGRO TECHNICAL UNIVERSITY	KZ	19.66	14.78	22.87	-	-	36.66	3.88	13.41	-	-	11.66 - 15.21
251	-300	251-300	SAINT-PETERSBURG UNIVERSITY OF MANAGEMENT TECHNOLOGIES AND ECONOMICS (UMTE)	RU	-	-	97.22	-						-	11.66 - 15.21
251	-300	241-250	SAKARYA UNIVERSITY	TR	-	-	-	12.46	64.35	5.56	-	14.64	35.18	50.44	11.66 - 15.21
251	-300	251-300	SAMARA POLYTECH (SAMARA STATE TECHNICAL	RU			20.68	13.35	10.48		60.78	9.75		_	11.66 - 15.21
			UNIVERSITY)												
	-300 -300	251-300	SILESIAN UNIVERSITY IN OPAVA	CZ RU	-		16.06	24.19 24.42	20.12	51.87 14.73	3.15 98.88	32.22	18.23	14.31	11.66 - 15.21
	-300	251-300	SOUTHWEST STATE UNIVERSITY SULEYMAN DEMIREL UNIVERSITY	TR	-	-	-	27.87	62.47	6.45	90.00	32.22	39.07	43.83	11.66 - 15.21 11.66 - 15.21
	-300	251-300	TAMBOV STATE TECHNICAL UNIVERSITY	RU	-	_	18.76	12.51	-	-	97.16	78.61	-	18.18	11.66 - 15.21
			TASHKENT INSTITUTE OF IRRIGATION AND MELIORA-			24.20									
	-300	301-350	TION	UZ	20.28	24.20	12.72	-			-	10.37	-	-	11.66 - 15.21
	-300		THE NATIONAL UNIVERSITY OF OSTROH ACADEMY	UA	-	12.99	82.78	-		30.28	-	-		-	11.66 - 15.21
	-300 -300	251-300 301-350	UFA STATE AVIATION TECHNICAL UNIVERSITY (USATU)	RU	-	-	50.58	-	16.90	- 5 72	- 01 60	22.02	15.76	-	11.66 - 15.21
	-300 -300	301-350	UFA STATE PETROLEUM TECHNOLOGICAL UNIVERSITY UKRAINIAN NATIONAL FORESTRY UNIVERSITY	UA			34.32 93.82	-	9.74	5.72 5.37	91.60	32.83		-	11.66 - 15.21 11.66 - 15.21
	-300	231-240	ULYANOVSK STATE UNIVERSITY	RU	-	-	100.00	-	9.87	-	_	-	8.43	-	11.66 - 15.21
	-300	251-300	UNIVERSITY OF AGRONOMIC SCIENCES AND VETERI-	RO				16.70	28.44	_	92.61			_	11.66 - 15.21
			NARY MEDICINE OF BUCHAREST		-	-	-			-		-	-		
	-300	231-240	UNIVERSITY OF MOSTAR	HU	-	-	82.93	-	24.61	00.57	3.79	23.25	-	-	11.66 - 15.21
	-300 -300	251-300 221-230	UNIVERSITY OF MOSTAR UNIVERSITY OF NYÍREGYHÁZA	BA HU	-	-	15.96 71.96	-	9.29	99.57	2.82	79.00	-	25.05	11.66 - 15.21 11.66 - 15.21
	-300	231-240	UZHGOROD NATIONAL UNIVERSITY	UA	_	_	62.17	-	8.74	_	23.75	53.66	15.41	19.06	11.66 - 15.21
	-300	301-350	YAROSLAVL STATE UNIVERSITY	RU	-	-	-	29.57		-	69.36	-	10.32	-	11.66 - 15.21
	-300		YEREVAN STATE UNIVERSITY OF ARCHITECTURE AND	AM			90.79	_		7.04		20.06		_	11.66 - 15.21
251	300		CONSTRUCTION	AIVI	-	-	50.79	-		7.04	-	20.00	-	-	11.00 - 13.21
251	-300	251-300	YURI GAGARIN STATE TECHNICAL UNIVERSITY OF SARATOV	RU	-	-	-	20.65	-	-	100.00	-	19.14	-	11.66 - 15.21
22															

		Q3 TITATIEN EDOCATION NET O												
2021	2020	Institution Name	Country/ Territory	Academic Reputation	Employer Reputation	Faculty Student	Papers per Faculty	Citations per Paper	International Faculty	Staff with PhD	International Students	International Research Network	Web Impact	Overall
301-350	301-350	"VASILE GOLDIŞ" WESTERN UNIVERSITY OF ARAD	RO	-	-	32.42	-	26.40				-	-	9.05 - 11.59
301-350	251-300	ADNAN MENDERES ÜNIVERSITESI	TR	-		-	16.76	39.18	-	-		25.48	33.19	9.05 - 11.59
301-350	301-350	AFYON KOCATEPE ÜNIVERSITESI	TR	-		-	19.80	53.56	9.06	-	-	9.98	31.28	9.05 - 11.59
301-350	301-350	AZERBAIJAN DIPLOMATIC ACADEMY	AZ	-	10.41	-	-		88.38	-	12.38	-	-	9.05 - 11.59
301-350	301-350	BALIKESIR ÜNIVERSITESI	TR	-		-	23.89	60.47	6.82	-	-	13.56	24.75	9.05 - 11.59
301-350	301-350	BASHKIR STATE UNIVERSITY	RU	-	-	23.09	14.57	-	-	-	10.30	9.17	19.19	9.05 - 11.59
301-350	251-300	CELAL BAYAR ÜNIVERSITESI	TR	-		-	22.96	85.98	4.59	-	-	26.47	-	9.05 - 11.59
301-350	251-300	CUMHURIYET ÜNIVERSITESI	TR	-		-	20.82	47.00	4.80	-		21.78	31.25	9.05 - 11.59
301-350	251-300	DUMLUPINAR ÜNIVERSITESI	TR	-	-	-	21.57	97.08	5.45	-		10.87	17.01	9.05 - 11.59
301-350	251-300	ESZTERHÁZY KÁROLY UNIVERSITY, EGER	HU	-	-	47.29	-	16.83		3.58	13.89	-	-	9.05 - 11.59
301-350	251.2	GAZIANTEP UNIVERSITY	TR	-		-	13.93	72.99	8.43	-	44.30	13.35	35.80	9.05 - 11.59
301-350	251-300	I. I. POLZUNOV ALTAI STATE TECHNICAL UNIVERSITY	RU	-	-	18.03	-	-	-	63.25	22.95	- 22.41	14.17	9.05 - 11.59
301-350	251-300 251-300	INÖNÜ ÜNIVERSITESI IRKUTSK NATIONAL RESEARCH TECHNICAL UNIVERSITY	TR RU	-	-	30.02	27.17 10.42	43.04	11.80 6.22	22.27	28.93	23.41	36.62	9.05 - 11.59 9.05 - 11.59
301-350 301-350	251-300 251-300	IRKUTSK NATIONAL RESEARCH TECHNICAL UNIVERSITY ISIK ÜNIVERSITESI	TR	-	-	30.02	32.66	- 57.12	41.61	-	26.93	-	- 13.46	9.05 - 11.59 9.05 - 11.59
301-350	251-300	ISTANBUL TICARET UNIVERSITESI	TR	-	13.24		13.59	13.83	17.50	14.70	33.67	-	13.46	9.05 - 11.59
301-350	251 300	IVANO FRANKIVSK NATIONAL TECHNICAL UNIVERSITY OF OIL AND GAS	UA	-	-	53.51	-	-	17.50	11.91	12.40	-	-	9.05 - 11.59
301-350	301-350	IVANOVO STATE POWER ENGINEERING UNIVERSITY NAMED AFTER V.I. LENIN	RU	-	-	66.27	-					-	-	9.05 - 11.59
301-350	251-300	KADIR HAS ÜNIVERSITESI	TR	-	-	-	18.79	45.02	43.62	3.28	10.01	9.07	23.09	9.05 - 11.59
301-350	301-350	KÁROLI GÁSPÁR UNIVERSITY OF THE REFORMED CHURCH BUDAPEST	HU	-	16.97	17.29	-			22.26	15.56		-	9.05 - 11.59
301-350	301-350	KAZAKH STATE WOMEN'S TEACHER TRAINING UNIVER- SITY	KZ	-	-	30.99	-	-	6.80	-	-		-	9.05 - 11.59
301-350	301-350	KIEV NATIONAL LINGUISTICS UNIVERSITY	UA	-	10.25	33.80	-				22.13		-	9.05 - 11.59
301-350	301-350	KREMENCHUK MYKHAILO OSTROHRADSKYI NATIONAL UNIVERSITY	UA	-	-	66.55	-	-	21.15	6.19	-	-	-	9.05 - 11.59
301-350		KYIV NATIONAL UNIVERSITY OF TECHNOLOGIES AND DESIGN	UA	-	12.86	-	-	-		36.28	22.97	-	-	9.05 - 11.59
301-350	301-350	MOLDOVA STATE UNIVERSITY	MD	-	-	-		92.49				8.48	15.80	9.05 - 11.59
301-350	251-300	MOSCOW POLYTECHNIC UNIVERSITY	RU	-	-	17.57	-	-	- 470	41.44	70.09	-	-	9.05 - 11.59
301-350	251-300 251-300	NAMIK KEMAL UNIVERSITY	TR UA	-	-	27.67	25.05	61.64	4.72	-		16.55	19.67	9.05 - 11.59 9.05 - 11.59
301-350 301-350	301-350	NATIONAL MINING UNIVERSITY NORTH-KAZAKHSTAN STATE UNIVERSITY NAMED AFTER M. KOZYBAYEV	KZ	16.57	13.41	37.67 12.51	10.05	-	4.45 8.19	-	-	-	18.82	9.05 - 11.59
301-350		OREL STATE UNIVERSITY	RU	-		16.73	-	-		81.54	32.63		-	9.05 - 11.59
301-350	251-300	PETERSBURG STATE TRANSPORT UNIVERSITY	RU	-	-	-	67.19	-		8.20	48.73		-	9.05 - 11.59
301-350		PLATOV SOUTH RUSSIAN STATE POLYTECHNIC UNI- VERSITY	RU	-	-	40.45	11.97	-	-	35.03	24.26	-	-	9.05 - 11.59
301-350		RUSSIAN STATE HYDROMETEOROLOGICAL UNIVERSITY	RU	-	-	-	23.71	15.95	11.83	41.41	32.85	-	-	9.05 - 11.59
301-350	301-350	SAINT-PETERSBURG STATE UNIVERSITY OF AEROSPACE INSTRUMENTATION (SUAI)	RU	-	-	-	12.78	-	4.38	82.18	25.64	-	-	9.05 - 11.59
301-350	301-350	SAMARA STATE UNIVERSITY OF ECONOMICS	RU	-	-	31.92	-	-	100.00		11.61		-	9.05 - 11.59
301-350	301-350	SEMEY STATE UNIVERSITY NAMED AFTER SHAKARIM	KZ	13.47	15.09	12.83	14.50	-	10.43	-	14.04	12.62	-	9.05 - 11.59
301-350 301-350	251-300	SIBERIAN STATE AEROSPACE UNIVERSITY STATE UNIVERSITY OF MANAGEMENT	RU	-	-	- 58.92	14.59	9.39	10.13	68.44	11.84 16.76	13.62	-	9.05 - 11.59 9.05 - 11.59
301-350	301-350	THE URAL STATE UNIVERSITY OF ECONOMICS	RU	_	_	13.66	-	20.37		36.60	22.98			9.05 - 11.59
301-350	301-350	TVER STATE TECHNICAL UNIVERSITY (TSTU)	RU	-	-	55.51		10.16		-	18.60	-	-	9.05 - 11.59
301-350		UDMURT STATE UNIVERSITY	RU	-	-	25.40	-	-	-	52.90	10.24	-	13.56	9.05 - 11.59
301-350	301-350	UNIVERSITY OF ARCHITECTURE, CIVIL ENGINEERING AND GEODESY	BG	-	-	50.54	-	8.60			23.24	-	-	9.05 - 11.59
301-350	301-350	UNIVERSITY OF BANJA LUKA	ВА	-	-	-	-	30.22		-		19.12	-	9.05 - 11.59
301-350	251-300	UNIVERSITY OF DUBROVNIK	HR CS-	-	-	25.43	19.90	26.81	24.22	22.42		-	-	9.05 - 11.59
301-350	251-300	UNIVERSITY OF PRISHTINA	KM	-	-	-	-	20.98	31.22	22.13	-	38.30	19.62	9.05 - 11.59
301-350	301-350	UNIVERSITY OF ZADAR	HR	-	-	-	26.76	-		-		-	18.84	9.05 - 11.59
301-350	301-350	VINNYTSIA NATIONAL TECHNICAL UNIVERSITY	UA	-	10.47	16.94	14.22	15.12		-	-	-	12.07	9.05 - 11.59
301-350	251-300	VOLGOGRAD STATE TECHNICAL UNIVERSITY	RU	-	-	-	23.97	-	-	53.12	31.90	-	16.01	9.05 - 11.59
301-350 301-350	251-300	WESTERN UKRAINIAN NATIONAL UNIVERSITY YILDIRIM BEYAZIT UNIVERSITESI	UA TR	-	-	-	20.50	29.82	22.41	80.30	-	16.08	62.24	9.05 - 11.59 9.05 - 11.59
301-330	231-300	ALDAMIN DEN MEN ONIVENDITEDI	111				20.00	23.02	∠∠. + 1			10.00		5.05 - 11.55

2021	2020	Institution Name	Country/ Territory	Academic Reputation	Employer Reputation	Faculty Student	Papers per Faculty	Citations per Paper	International Faculty	Staff with PhD	International Students	International Research Network	Web Impact	Overall
351-400	,,,	AGRICULTURAL UNIVERSITY OF TIRANA	AL		-	-	-	64.17		0,		13.03	-	
351-400		ALEKSANDË MOISIU UNIVERSITY OF DURRËS	AL	-	-	-	-					17.22	32.78	
351-400		ASTRAKHAN STATE UNIVERSITY	RU	-	-	-	-	-			28.34		-	-
351-400	301-350	AZERBAIJAN ARCHITECTURE AND CONSTRUCTION	ΑZ	_	_	13.36	_		_	_	19.37		_	_
		UNIVERSITY AZERBAIJAN STATE OIL AND INDUSTRY UNIVERSITY	AZ			31.32					10.57	8.05		
351-400 351-400		BAKU ENGINEERING UNIVERSITY	AZ			31.32		-		48.22	10.57	0.03	_	
	204 250	BELGOROD STATE TECHNOLOGICAL UNIVERSITY					40.55		12.20		F4 20		40.05	
351-400	301-350	NAMED AFTER V.G.SHOUKHOV	RU	-	-	-	10.66	-	12.38	29.73	51.39	-	18.85	-
351-400		DAGESTAN STATE UNIVERSITY	RU	-	-	-	-	-	-	-	-	9.72	-	-
351-400		EPOKA UNIVERSITY	AL	-	-	-	14.24		100.00	3.71	-	-	-	-
351-400 351-400	301-350 301-350	EUROPEAN UNIVERSITY, NORTH MACEDONIA ISTANBUL KÜLTÜR UNIVERSITESI	MK TR	-	-	-	-	33.84	36.06	8.74	96.57		- 14.34	
351-400	301-330	K.ZHUBANOV AKTOBE REGIONAL STATE UNIVERSITY	KZ					33.64	77.86	-	36.01	-	14.54	
351-400	301-350	KALASHNIKOV IZHEVSK STATE TECHNICAL UNIVERSITY	RU	-	_	20.45		-	-	30.99	-	_	_	
351-400		KALININGRAD STATE TECHNICAL UNIVERSITY	RU	-	-	29.88	-	-		-		-	-	
351-400		KEMEROVO STATE UNIVERSITY	RU	-	-	-	-	-		-	19.94	-	-	-
351-400	301-350	KUBAN STATE UNIVERSITY	RU	-	-	-	-	16.33	-	-	-	9.51	-	-
351-400	301-350	MOSCOW CITY UNIVERSITY	RU	-	-	-	-	-	7.28	13.91	-	-	-	-
351-400		MOSCOW FINANCIAL AND INDUSTRIAL UNIVERSITY "SYNERGY"	RU	-	-	-	-		28.25	-	76.22		-	-
351-400	301-350	MOSCOW STATE UNIVERSITY OF RAILWAY ENGINEERING (MIIT)	RU	-	-	28.07	-	-	-		27.09	-	-	-
351-400		NATIONAL UNIVERSITY OF UZBEKISTAN	UZ	-	-	-	-	14.30	24.66	16.37	-	13.56	-	-
351-400		ORENBURG STATE UNIVERSITY	RU	-	-	-	-	-			-	-	23.90	-
351-400	251-300	OVIDIUS UNIVERSITY OF CONSTANTA	RO	-		-	-	- 12.26		2.73	24.40	10.73	-	-
351-400 351-400		POLYTECHNIC UNIVERSITY OF TIRANA PYATIGORSK STATE UNIVERSITY	AL RU	-	-	15.82	-	13.36	5.97	75.13		16.10	-	-
351-400	301-350	ROSTOV STATE UNIVERSITY OF ECONOMICS	RU		_	-		22.28	-	93.26	-		_	
351-400	301330	RUSSIAN NEW UNIVERSITY	RU	-	-	12.46	-	LLILO	11.07	11.35	29.51		_	
351-400	301-350	SAINT PETERSBURG STATE UNIVERSITY OF ARCHITECTURE AND CIVIL ENGINEERING (SPBGASU)	RU	-	-	-	-	9.15	-	9.60	31.43	-	-	-
351-400		SAMARKAND STATE UNIVERSITY	UZ	-		51.88	-	-	26.00	-	-	-	-	-
351-400	301-350	SIAULIAI UNIVERSITY	LT	-	-	18.55	-	10.94				-	23.43	-
351-400		SULEYMAN DEMIREL UNIVERSITY, KAZAKHSTAN	KZ	-	-	-	10.13	-	10.05	-	11.20		-	-
351-400	301-350	TARAZ STATE UNIVERSITY NAMED AFTER M.KH. DULATY	KZ	15.00	11.52	12.24		-			-	-	-	-
351-400 351-400	301-350	TASHKENT STATE TECHNICAL UNIVERSITY TRANSPORT AND TELECOMMUNICATION INSTITUTE, RIGA	UZ LV	15.96	10.97	13.34	12.18	-	-	-	-		-	-
351-400		TULA STATE UNIVERSITY	RU							_	11.73		_	
351-400		TURAN UNIVERSITY	KZ	-	-	22.93	-		11.78	-	-		-	-
351-400	301-350	TYUMEN INDUSTRIAL UNIVERSITY	RU	-	-	-	13.59	8.12	-	27.40	13.70	13.41	-	-
351-400		UNIVERSITY OF ECONOMICS - VARNA	BG	-	10.05	-				-			-	-
351-400		UNIVERSITY OF TARGU JIU	RO	-	-	-	-	12.92				-	25.24	-
351-400	301-350	UNIVERSITY OF TIRANA	AL	-	-	-	25.76	9.83				20.08	-	-
351-400	301-350	UNIVERSITY OF TUZLA	ВА	-	-	-	-	23.63				12.34	14.47	-
351-400		UNIVERSITY ST.KLIMENT OHRIDSKI IN BITOLA	MK	-	-	-	-		7.47	96.79	27.44		-	-
351-400	201 250	VARNA FREE UNIVERSITY	BG PL	-	-	-	-		17 15		100.00		-	
351-400 351-400	301-350	VISTULA UNIVERSITY VLADIMIR STATE UNIVERSITY	RU	-	-	-	12.98	-	17.15	-	23.15	-	-	
351-400	301-350	VORONEZH INSTITUTE OF HIGH TECHNOLOGIES	RU	_	_	_	-			100.00	9.83		_	
351-400		VORONEZH STATE TECHNICAL UNIVERSITY	RU	-	-	20.33	-	-	-	19.51	16.13	-	-	-
351-400	301-350	VORONEZH STATE UNIVERSITY OF ENGINEERING TECHNOLOGIES	RU	-	-	16.90	-	-	-	68.45	18.95		-	-
351-400		VYATKA STATE UNIVERSITY	RU	-	-	21.02	11.31	-	-	57.19	-	-	-	-
		VAROCI AV THE WICE NOVCOROD STATE HAILVERSTY	RU	-	-	33.64	-	-			18.02	-	-	-
351-400	301-350	YAROSLAV-THE-WISE NOVGOROD STATE UNIVERSITY ZHANGIR KHAN WEST KAZAKHSTAN AGRARIAN-TECHNI-	110											

Jeonbuk National University, an Empathy and Innovation Platform

WORKING TOGETHER. YOUR DREAM WILL BECOME REALITY

Jeonbuk National University (JBNU), located in what CNN calls "The Best Taste City in Korea", is innovating, educating, and researching its way towards a reputation as "The Best Glocal University" and an academic powerhouse. JBNU provides a strong academic foundation, fosters young talents to become leaders in society, and serves the region as a reliable partner in meeting challenges with achievable solutions. .

World-Class Research Competitiveness


With financial support from the Korean government, JBNU recently established a "Solar Energy-AI Fusion Engineering" graduate program that will train more than 100 integrated researchers over the next five years. JBNU is also recognized for its research and innovation in fields as diverse as renewable and hydrogen energy development, smart agricultural technology, carbon nanomaterial engineering, semiconductor development, Big Data analytics, and finance.

The Source of University Competitiveness; A World-Class Research Infrastructure

As a result of JBNU's research innovation leadership, the University has been selected as one of 21 institutions to receive government funding as part of its BK21 FOUR initiative. JBNU's research infrastructure and highly qualified pool of students and faculty have attracted proposals for joint research and technology transfer, and the attention of both developed and developing countries.

The Research Center for the Application of High Temperature Plasma has invested 40 billion Won in a 2.4 MW class plasma generator capable of recreating the extreme conditions experienced by spacecraft during reentry.

JBNU's Research Institute for Human-Animal Common Infectious Diseases, Asia's largest zoonotic pathogen research institution, is equipped with an Animal Biosafety Level 3 Research Facility

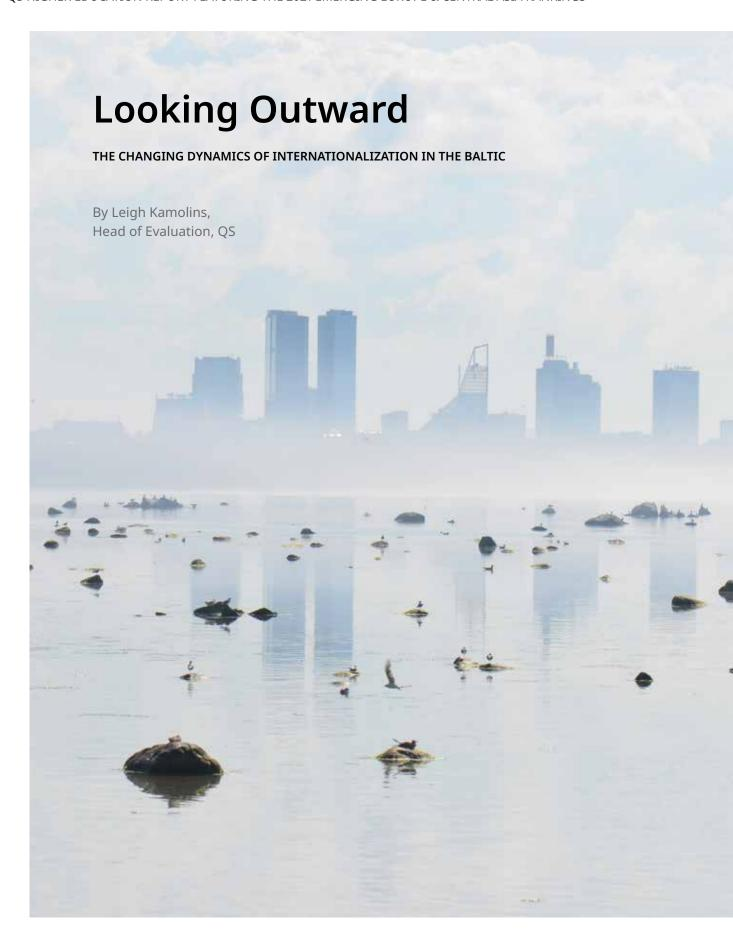


that permits groundbreaking research on high-risk pathogens such as MERS. This year alone, the Institute spent 1.7 million US\$ on research, including the investigation of potential COVID-19 vaccines, the development of preventive vaccines for human brucellosis, and exploring new integrated solutions to the problems of novel viral infections.

Competitiveness Recognized by University Ranking

Supported by its history of scientific achievement, JBNU aspires to be the equal of other top universities from around the world. Prominent university evaluators including QS, Reuters, and THE recognize JBNU's competitiveness, as local governments, companies, universities and research institutes gather in Jeonbuk to advance research, expand knowledge, and develop the technologies of the future.







Since the first QS Emerging Europe and Central Asia (EECA) Rankings in 2014, we have seen universities across the region etch out strengthened positions for themselves in the global higher education landscape.

While this has been true across the region, there have been pronounced changes in the Baltic countries of Estonia, Latvia and Lithuania in recent years. In each, there has been greater engagement in the international student space, and increasingly outward looking approaches to research.

Global internationalization trends in the sector have been well documented over recent years. In 2000, there were around 2 million international students enrolled in education programs around the world. According to UNESCO figures this number rose to over 5.3 million by 2017, with half of those students being enrolled in the Australia, France, Germany, Russia, United Kingdom and United States.

It is not only these larger international student markets that have seen growth. This trend started to pour out to less-well established study destinations.

In 2014, the student body of an Estonian institution comprised of 5 percent of international students on average.



ALAIN UNIVERSITY & CHAIL BOOK **COLLEGE OF ENGINEERING COLLEGE OF PHARMACY COLLEGE OF LAW COLLEGE OF EDUCATION, HUMANITIES & SOCIAL SCIENCES COLLEGE OF BUSINESS COLLEGE OF COMMUNICATION & MEDIA**















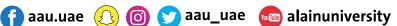












+971 2 6133 555 +971 3 7024 888

aau.ac.ae

In Latvia it was 7 percent, and only 3 percent in Lithuania. For our 2021 edition of the ranking, this has moved to 14 percent for both Estonia and Lithuania, and 17 percent for Latvia. This represents a more than doubling of the proportion of international students on campus over the period.

Much of this shift was focused in the last 5 years. In Estonia and Latvia, the number of international students on campus doubled. In all three countries, meanwhile, there are greater proportions of international students in each institution on average compared with the average across the EECA region as a whole. In the case of Latvia, international numbers are almost twice the regional average.

So what may be behind this growth? While a greater diversity of countries getting actively involved in international student markets may well be a global trend,

there also seems to be some interesting local drivers which may have contributed to this dynamic.

All three Baltic countries have seen acute demographic changes in recent years.

Since 2000, their population have declined. Latvia's population shrunk by around 17 percent, Lithuania's by 23 percent, and Estonia's by 7 percent. This demographic shift has been most acutely felt among youth populations.





Management and Science University (MSU) is a Malaysia top international private university providing award-winning programmes meeting stringent standards. Committed to excellence in delivering quality human capital across critical-need areas of the global workplace, MSU is Quacquarelli Symonds (QS) and Times Higher Education (THE) ranked as well as Accreditation Service for International Schools, Colleges & Universities (ASIC) and Accreditation Council for Entrepreneurial and Engaged Universities (ACEEU) accredited.

www.msu.edu.my

FOCUS AREAS:



- . medicine
- . pharmacy
- . health & sciences
- . optometry & visual science
- . cardiovascular technology



- information sciences& computing
- . engineering & technology
- . media science & graphic



- . education & social sciences
- . hospitality & creative arts
- . music & fashion



- . accounting & finance
- . business management









Within the 20-24 year old age bracket, population is 41 percent smaller in Estonia, 42 percent smaller in Lithuania and 56 percent smaller in Latvia than it was in 20 years ado. There a number of factors that have contributed to this: both a general European trend towards aging populations, and a substantial immigration of youth populations who have sought opportunity abroad.

The impact of these changes on those countries has been profound. In each of the three, significant government attention has been given to reinvigorating education and employment markets to stem the tide. Education policy has also specifically tilt towards "the international" in the higher education sector to respond to these challenges.

But, it is not only the dynamics of the international student space where we have seen strong examples of internationalization. Institutions across the Baltic have also been building strong research partners from around the world.

The International Research Network Index which forms part of the ranking measures the diversity of international research partnerships.

The QS approach utilizes a technique from the Environmental Sciences known as the Margalef Index. Typically used to measure biodiversity, its approach has been adapted to the rankings context to demonstrate the richness of research partnerships.

The measure looks not only at the number of research partners, but also the locations in which they are located.

The measure also ensures they are strong partnerships – with institutions needing to demonstrate collaboration on at least 3 papers in a particular faculty area over the five year period evaluated.

Since previous edition of the QS ranking a year ago, the number of international research partners for universities in the Baltic countries increased substantially.



On average there was a 10 percent increase in partnerships, and Baltic universities had the most productive partnerships with countries such as Germany, United Kingdom, United States, Sweden, Finland, Italy and Russia. There are some real stand-out examples. The institution second ranked university in this year's QS EECA Rankings, the University of Tartu in Estonia, increased partners in the Life Sciences by 14 percent. This achievement saw it record 417 international partner universities from 57 countries over the five-year period evaluated.







"The University of the Future"

ENDLESS POSSIBILITIES



In Lithuania, Vilnius University saw similar success. Despite being the region's oldest university, it showed that it remains an important player in global education. In Natural Sciences fields, it boasts 253 international partners from 49 countries over the evaluation period.

In recent years there have been numerous narratives that have emerged framing Estonia, Latvia and Lithuania as emerging tech hubs of Europe.

This emergence is perhaps most visible in Estonia where Tallinn has at times been referred to as the emerging Silicon Valley of Europe. A recent ranking by online publication *eu-startups.com* placed Tallinn at 12th position among the leading cities in Europe for start-up activity, a significant achievement given the relatives size compared with cities such as London, Berlin and Amsterdam.

Many of these narratives talk about the strength of the higher education sector in

each country supporting this type of ecosystem.

Despite these supposed tech-credentials, universities from the Baltic countries do not perform particularly well in the Web Impact indicator of the ranking. There is one noticeable exception, University of Tartu who ranks seventh in this indicator. Of the 16 institutions ranked in the Baltic, 12 are ranked outside of the top 100, however.

When we look deeper within the QS ranking, there are some hints to support the tech hub paradigm. In the Employer Reputation component, we ask employers around the world to nominate the universities they feel produce the best graduates. By overseas employers only, Estonia and Lithuania lead the EECA region in reputation nominations. This suggests graduates are seen as leaving their higher education well prepared for the workforce, hinting at them being strong countries in which to estbalish a business.





The relative strength of the higher education system in each is also pointed to when we look at the number of institutions ranked.

Estonia, Latvia and Lithuania have the third, fourth and fifth highest number of ranked institutions per one million of population in the EECA region, showing perhaps a disproportionate strength relative to each country's size. Only Cyprus and Northern Macedonia surpass them.

It has been interesting to watch how the performance of institutions has developed across the region since the first edition of the QS EECA Ranking back in 2014.

The international dynamics of universities in Estonia, Latvia and Lithuania look very different than they did back then.

Institutions from all three countries have been on a rapid internationalization trajectory which appears to be fueled by a unique mix of challenges posed by demographic shift, dynamic employment markets



as well as a more general international outlook by policy makers within each of the countries.

With the impending challenges faced by the sector as we emerge from the COVID-19

crisis, it will be interesting to see to what extent this drive towards internationalization continues and whether it remains aligned with the local needs of each of these countries.



QS Publications deliver invaluable and relevant content to assist institutions in making informed decisions

Find out the latest insights and compelling international education content with QS' annual, quarterly and online publications. News from universities across the globe, key trends in higher education, data and expert analysis, survey reports on pressing higher education issues, and special reports on our rankings and results.

QS Global Education News (QS-GEN)

A quarterly magazine showcasing higher education providers' outstanding academic achievements, awards, experiences, partnerships, and developments. The magazine also includes QS events and rankings previews, as well as exclusive insights. Learn about the latest trends at qs-gen.com

QS Yearbook

A comprehensive almanac for higher education, QS Yearbook brings together all of QS' Rankings into one publication. It is an exhaustive resource to help institutions, students and parents to compare and contrast university performance. Download your copy at qs.com/qs-publications

QS Higher Education Reports

Special report carrying exclusive insights, commentary and analysis on the year's results of the QS Rankings. A separate report is prepared for rankings including the World University Rankings, Rankings by Subject, and Rankings by Regions. Access the latest reports at qs.com/rankings



حاصل على الاعتماد المؤسسي من المركز الوطني للتقويم والاعتماد الاكاديمي Institutionally Accredited by National Center for Academic Accreditation and Evaluation

Quality and Accreditation











Memberships











In the new age of COVID-19 limiting travel and thus revenue from international students, it has become incredibly important for institutions to ensure they retain the students who are already enrolled. Attrition is a persistent problem in the Higher Education sector. In Australia, the 2018 Undergraduate attrition rate was 17.9 percent according to Australian government data representing approximately US\$1 billion in lost revenue every year based on average yearly tuition fees.

Australian universities saw 55,000 Undergraduate students withdraw in 2018 representing about US\$24 million in lost revenue per university on average.

Given the size and scope of the issue, universities have myriad programs and services to help students; whether orientation programs, Student Success teams, Peer Assisted Study Sessions or specialized services to meet various needs like mental health.



Proactive 1:1 Support Helps

Proactive support to students during their studies at university can help improve retention rates (for example, "Ahead of the curve: a proactive approach to supporting student retention in a shifting academic landscape", Lefroy, Wheeler, et al. published at STARS 2016) This has lead universities and service providers to develop a variety of Student **Engagement and Retention** programs to help provide proactive outreach to students throughout the semester.

Challenge

However, despite having identified the need to be able to proactively reach out to students, there are usually resource constraints like time, budget or staffing that can limit the scope of such outreach services to certain high-risk cohorts.

Case Study

QS Enrolment Solutions (QSES) looked through our historical data providing Student Engagement and Retention outreach services and realized we had the opportunity to use Machine Learning capabilities to enhance our ability to prioritize outreach based on many combinations of factors whether demographic, behavioral or data collected through our service.

We ran some initial experiments to see if the data seemed like it had predictive power and found it was able to accurately categorize historical students who dropped out. The next step was to test if the model worked in the real world.

Typical Year

In a typical year, calls are prioritize based on certain demographic data known to be at high-risk for attrition and students are contacted to provide referrals as appropriate to eniversity support services. There are well known factors influencing including likelihood to withdraw, such as distance from campus, being a matureage student, and being first-infamily to attend university.



NUMBER

in Saudi Arabia

The best Saudi Green Campus implementing water recycle program.

Greenmetric:

World University Rankings 2019.

in Saudi Arabia

One of the best universities in Saudi Arabia for gender equality research, policies and commitment to recruit and promote women empowerment.



THE: Impact rankings 2020 ...

30

in the Arab Region

Distinguished university in the Arab region that provides the best professionals, (Employer Reputation) and one of the most attractive universities for students internationally (International Students).



QS University Rankings: Arab Region 2021 (Employer Reputation – International Students) ...



*** For Teaching

5 stars university for Teaching, facilities and employability.

QS Stars 2017.







MAKING

INNOVATION &

















It is typical to prioritize contacting students for proactive outreach by targeting campaigns for students from these types of at-risk demographics.

2020

This year, instead of focusing on broad categories of demographics, QSES used machine learning algorithms to create prediction scores to assess the likelihood of a cohort of one of our partner institutions to drop out based on historical data.

Our hypothesis was it was not just a single category of factors influencing attrition, but rather a combination of weighted factors. For example, perhaps students from a lower socio-economic area are more likely to withdraw, but not if they are enrolled in a STEM course and lived close to campus.

The idea is that this interplay of factors would more accurately assess likelihood than a single factor on its own. One of the advantages of machine learning methodologies is they identify likely influential factors and more importantly, combinations of factors by running millions of possible scenarios to identify the most likely factors to contribute to an outcome, all in an instant. This lends itself to quickly being able to identify the propensity of a student to withdraw based on historical data.

In addition to looking at historical demographic data, we also identified ongoing metrics to track across the semester like disengagement with the Learning Management System (LMS) or number of opens and clicks on email broadcasts to help update the model with new factors that might indicate a likelihood to withdraw.

Implementation

Before the semester began, we ran student demographic profiles against our predictive model, generating a prediction score.

We then tagged student profiles most likely to drop out (top 1,720 of 7,602 students) and prioritized outreach calls to those students first. We then updated the tagging throughout the semester based on newly collected data like email click rates, feedback from students via calls.

Results

When we analyzed the results after Semester 1, 2020, the students we tagged and prioritized were analyzed on how accurate the model was at predicting outcomes (likelihood to withdraw) as well as the influence of the contact.



First Finding

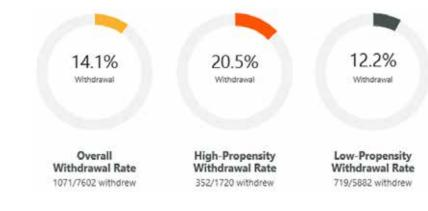
Students identified as likely to withdraw ended up not enrolling the following semester at a higher rate than the low likelihood group. The High Propensity group withdraw at a higher rate as compared to the Low Propensity group and compared to our control group, resulting in a 13.9 percent withdrawal rate corresponding to overall withdrawal rate).

The first finding indicated a difference between the groups.

Second Finding

The second finding was that compared to previous years, we were able to more quickly prioritize and contact students based on their likelihood or withdrawing. Using 2019 data, students were identified based on how they would have been categorized as most likely to drop out and how quickly

we were able to contact them. High-risk students students in the prioritized list were more quickly contacted within the first few weeks of the semester. This is important in building the sense of belonging and quickly connecting the at-risk students with the appropriate resources.





Semester 1, 2019 Prioritization (No Machine Learning)

Within the first 10 days of the campaign first calls had been made to 21% of the High Likelihood to Withdraw group, where a phone number was available (when machine learning is retrospectively applied)



Semester 1, 2020 Prioritization (Machine Learning)

Within the first 10 days of the campaign first calls had been made to 96% of the High Likelihood to Withdraw group, where a phone number was available

RANKED AMONG INDIA'S TOP 50 UNIVERSITIES IN THE NIRF RANKING

FOR THE 5th CONSECUTIVE YEAR



Ranked Among the Top 5 Private Universities in the Country for Innovation in ARIIA Ranking 2020

ATAL RANKING OF INSTITUTIONS ON INNOVATION ACHIEVEMENTS Secured 39th Rank in the NIRF Ranking 2020



ARTS AND SCIENCE



ENGINEERING COURSES

- AERONAUTICAL
- AUTOMOBILE
- BIOMEDICAL
- BIOTECHNOLOGY
- CHEMICAL
- CIVIL
- INFORMATION TECHNOLOGY
- COMPUTER SCIENCE
- COMPUTER SCIENCE IN
 - ARTIFICIAL INTELLIGENCE

- COMPUTER SCIENCE IN IOT
- COMPUTER SCIENCE IN
 - DATA SCIENCE
- ELECTRONICS AND COMMUNICATION
- ELECTRICAL AND ELECTRONICS
- ELECTRONICS AND INSTRUMENTATION
- MECHATRONICS
- MECHANICAL
- ARCHITECTURE
- INTERIOR DESIGN

• B.B.A

- B.Com
- B.A ENGLISH
- B.Sc. VISUAL COMMUNICATION
- B.Sc PHYSICS
- B.Sc CHEMISTRY
- B.S MATHEMATICS
- B.Sc COMPUTER SCIENCE
- B.Sc COMPUTER SCIENCE IN
 ARTIFICIAL INTELLIGENCE
- B.Sc. PSYCHOLOGY
- B.Sc. FASHION DESIGN
- B.Sc. BIOCHEMISTRY

B.Sc. - BIOTECHNOLOGY

- B.Sc. BIO-INFORMATICS AND

 DATA SCIENCE
- B.Sc MICROBIOLOGY
- M.A. ENGLISH
- M.Sc PHYSICS
- M.Sc MATHEMATICS
- M.sc VISUAL COMMUNICATION
- M.Sc. CHEMISTRY
- M.Sc. BIO-INFORMATICS AND
 DATA SCIENCE
- M.Sc. MEDICAL BIOTECHNOLOGY
 AND CLINICAL RESEARCH

LAW

- L.L.B B.A. LL.B. (HONS)
- B.COM.LL.B (HONS.) B.B.A.LL.B (HONS.)

PHARMACY

- B. PHARMACY (4 YEARS)
- D. PHARMACY (2 YEARS)

NURSING

B.SC NURSING

B.D.S / M.D.S

NEET - 2020 Qualified Candidates apply on www.mcc.nic.in

Ph.D (Full/Part Time)

Applications are Invited

ALLIED HEALTH SCIENCES

- B.SC. CLINICAL NUTRICIAN AND DIETICIAN
- B.SC. MEDICAL LABORATORY TECHNOLOGY

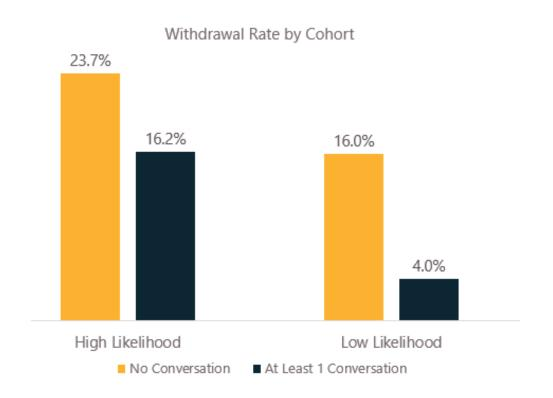
PG Courses

- M.B.A
- APPLIED ELECTRONICS
- POWER ELECTRONICS & INDUSTRIAL DRIVES
- EMBEDDED SYSTEMS & IOT
- COMPUTER SCIENCE AND ENGINEERING
- COMPUTER AIDED DESIGN
- STRUCTURAL ENGINEERING
- MEDICAL INSTRUMENTATION
- BIOTECHNOLOGY
- BIOPHARMACEUTICAL TECHNOLOGY
- BUILDING MANAGEMENT
- SUSTAINABLE ARCHITECTURE

ADMISSIONS OPEN

TOLL FREE NUMBER: 1800 425 1770

RAJIV GANDHI SALAI, JEPPIAAR NAGAR, CHENNAI - 600 119, TAMILNADU, INDIA 99400 58263
Admission Office: 99401 68007



Third Finding

The third finding was that there seemed to be an impact on students when the Student Success advisor was able to have a conversation, check-in and refer a student to university resources as appropriate.

Interestingly, the impact of proactive outreach, conversation and referral was most significant for the low likelihood group. While unexpected, the result could indicate that actually there

are more significant barriers faced by the high-likelihood group that cannot necessarily be solved by a conversation or a referral to appropriate university resources, such as financial difficulty, family or personal health issues, etc. Whereas a connection with the university through a conversation and/or a connection to appropriate resources for a low-likelihood student is enough to help keep students engaged who otherwise wouldn't be.

Conclusion

In summary, there were three main findings from deploying machine learning capabilities to enhance and optimize outreach to at-risk students. Machine learning enabled quicker, more accurate categorizations of students' propensity to withdraw. Atrisk students were connected earlier in the semester, and, finally, the effect on retention is more pronounced for the low-risk students.



A leading global higher education advisory that works with universities, organizations, think tanks and government in pursuit of educational excellence



Data Solutions

Our analyses identify institutional strengths, gaps and opportunities individually and comparatively at national, regional and global levels. Based on these findings, we develop a comprehensive set of strategic recommendations to ensure robust standards and potentially an improved rankings performance.



Frameworks

Based on client targets and directives, we create bespoke systems of assessment and performance for institutional restructuring, benchmarking or road mapping towards further growth and development.



Global Engagement

We take a hands-on approach to advice on best, innovative practices for an institution to deepen its internationalization strategies and consequently raise its international profile. These constructive processes have a strong degree of implementation, with the possibility of added strategic support following the engagement.



Strategic Auditing

In a strategic audit, we evaluate different institutional areas and analyze their contribution to the institution individually and collectively, as well as how they compare against best international standards and practices. This analysis is then compiled to form strategic recommendations.



WEBSITE & SOCIAL MEDIA

AUDIT

Why is this useful?

Recommendations made throughout the audit will help you enhance your reputation among the wider academic and industry community.

What **is it?**

The focus of the Web & Social Media Audit is to determine how effective your institution's online presence is.

An effective website and social media strategy can help you build your institution's profile and reputation among your stakeholders as well as global online visitors.

How **does it work?**

The Web & Social Media Audit assess your institution on all of the following key features:

• User experience from the perspective of:



Academic community



Industry



Prospective students

- Benchmarking
- Search Engine Optimisation (SEO)
- Visibility
- Google Analytics
- Mobile accessibility



COMMUNICATION STRATEGY

In addition to the Web & Social Media Audit, we can also audit your existing communication plan or develop a brand new communication strategy to help you enhance your brand even further.

Contributors

Editor

Anton John Crace

Content manager

Khushboo Singh

Writers

Monica Hornung Cattan Leigh Kamolins Jordan Lemley Dr Andrew MacFarlane

Advertisement coordinator

Alloysius Ching

Cover/design

David Myers

Sales contacts

ask@qs.com

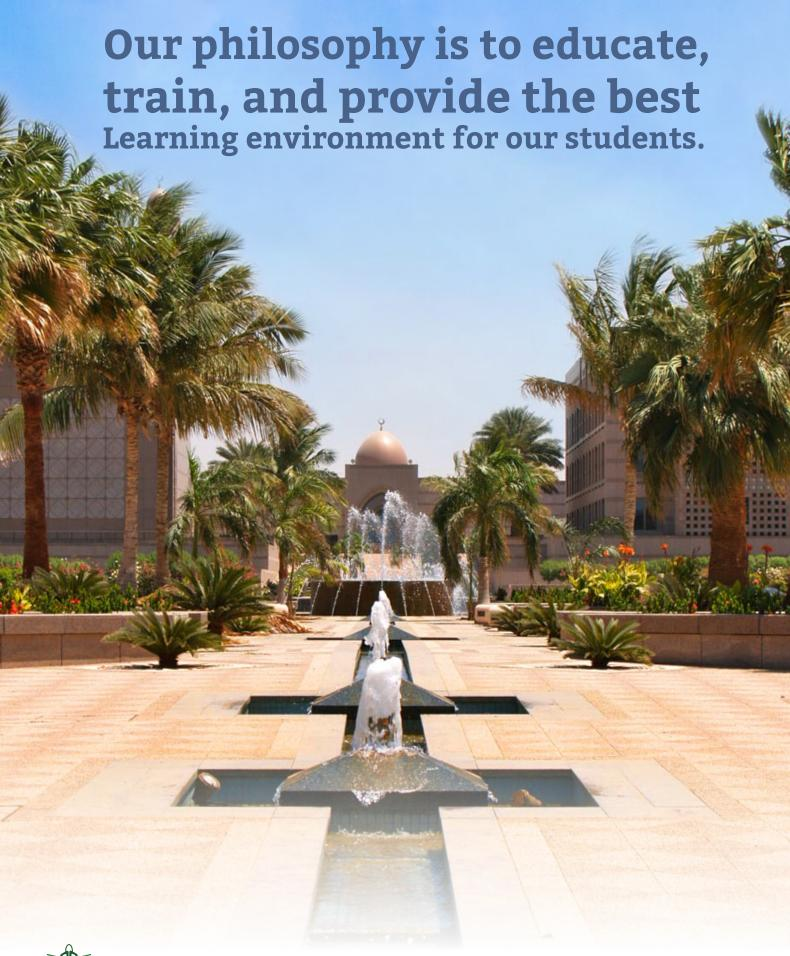
Contact

18 Sin Ming Lane #06-10/11, Midview City, Singapore, 573960 +65 6457 4822 publications@QS.com

The QS Higher Education Reports are ongoing publications that showcase QS Rankings, sector insights, country overviews and emerging themes in higher and international education.

The online edition is emailed to our extensive network of academics and university leaders worldwide. Complimentary copies of the print edition are also sent to university leaders around the world. In addition, these copies are distributed at all QS events.

Version 1





King Abdulaziz university

Your Door to the Future

Jeddah, Saudi Arabia kau.edu.sa

